Snake Graphs from Triangulated Orbifolds

Esther BANAIAN and Elizabeth KELLEY

School of Mathematics, University of Minnesota, Minneapolis, MN 55455, USA E-mail: banai003@umn.edu, kell1642@umn.edu

Received March 31, 2020, in final form December 08, 2020; Published online December 17, 2020 https://doi.org/10.3842/SIGMA.2020.138

Abstract. We give an explicit combinatorial formula for the Laurent expansion of any arc or closed curve on an unpunctured triangulated orbifold. We do this by extending the snake graph construction of Musiker, Schiffler, and Williams to unpunctured orbifolds. In the case of an ordinary arc, this gives a combinatorial proof of positivity to the generalized cluster algebra from this orbifold.

Key words: generalized cluster algebra; cluster algebra; orbifold; snake graph

2020 Mathematics Subject Classification: 05E15; 05C70; 16S99

Contents

1	Introduction	2
2	Ordinary cluster algebras 2.1 Cluster algebras from surfaces	3 4 5 7
3	Generalized cluster algebras 3.1 Background	7 7 8 10 10
4	$ \begin{array}{cccccccccccccccccccccccccccccccccccc$	13 13 15 16
5	The lift $\widetilde{S_{\gamma}}$	17
6	Quadrilateral and bigon lemmas	19
7	$\widetilde{A_{\gamma}}$ and ϕ_{γ}	21
8	Showing $\phi_{\gamma}(x_{\widetilde{\gamma}}) = x_{\gamma}$	23
9	Laminations on an orbifold	2 4
10	Proof of cluster expansion formula	26
	Universal snake graph 11.1 Lift for generalized arcs	27

This paper is a contribution to the Special Issue on Cluster Algebras. The full collection is available at $\frac{\text{https://www.emis.de/journals/SIGMA/cluster-algebras.html}}{\text{https://www.emis.de/journals/SIGMA/cluster-algebras.html}}$

12 M-path from an arc in a triangulated orbifold	35
13 Standard M-path 13.1 Upper right entry does not depend on choice of M-path	
14 Skein relations with y -variables	44
15 Relationship to punctures	46
References	48

1 Introduction

We extend the snake graph construction of Musiker, Schiffler, and Williams [30] and subsequent work of Musiker and Williams [32] from ordinary cluster algebras from surfaces to generalized cluster algebras from unpunctured orbifolds in order to give a combinatorial proof of positivity for this subclass of generalized cluster algebras. Our work is motivated by, but does not use, unpublished work of Gleitz and Musiker [21]. This paper is a continuation of our previous work [1] and contains both proofs of those results and further results.

Sections 2 and 3 give the relevant background information. In Section 2, we review the ordinary cluster algebra case. This includes basic definitions and an explanation of the snake graph construction for ordinary cluster algebras from surfaces. In Section 3, we discuss the analogous definitions for generalized cluster algebras, orbifolds, and laminations on orbifolds.

The discussion of our construction begins in Section 4. In this section, we explain how snake graphs can be constructed from triangulations of unpunctured orbifolds and state the following cluster expansion formula:

Theorem 1.1. Let $\mathcal{O} = (S, M, Q)$ be an unpunctured orbifold with triangulation T and A be the corresponding generalized cluster algebra with principal coefficients with respect to $\Sigma_T = (\mathbf{x}_T, \mathbf{y}_T, B_T)$. For an ordinary arc γ with generalized snake graph $G_{T,\gamma}$, the Laurent expansion of x_{γ} with respect to Σ_T is

$$[x_{\gamma}]_{\Sigma_T}^{\mathcal{A}} = \frac{1}{\operatorname{cross}(T, \gamma)} \sum_{P} x(P) y(P),$$

where the summation is indexed by perfect matchings of $G_{T,\gamma}$.

The proof of this cluster expansion formula follows the same structure as the proof given by Musiker, Schiffler, and Williams [30] for their cluster expansion formula for ordinary cluster algebras from surfaces. Given an arc without self-intersections, which we refer to as an ordinary arc, on a triangulated orbifold we lift to a cover \widetilde{S}_{γ} which is a triangulated polygon without internal triangles. A cluster expansion formula for this type of triangulated polygon was already known from the work of Musiker and Schiffler [29] prior to [30]. We denote the ordinary cluster algebra associated to \widetilde{S}_{γ} as $\widetilde{\mathcal{A}}_{\gamma}$ and construct a homomorphism ϕ_{γ} from $\widetilde{\mathcal{A}}_{\gamma}$ to the generalized cluster algebra \mathcal{A} associated with the original triangulated orbifold. We then verify our cluster expansion formula by applying ϕ_{γ} to the expansion obtained in the lift. Sections 5 through 9 contain the material required to prove Theorem 1.1. Section 5 discusses the lift \widetilde{S}_{γ} , Section 6 establishes quadrilateral and bigon lemmas for orbifolds, and then Sections 7 through 9 discuss the algebra homomorphism ϕ_{γ} . The material from these sections is then pulled together in Section 10 to give a proof of Theorem 1.1.

In Section 11, we define a new object called a *universal snake graph*, UG_n , which can be used to recover both ordinary snake graphs and our generalized snake graphs and allows us to simplify

the arguments and calculations of Musiker and Williams [32]. In Lemma 11.2, we describe the poset of perfect matchings of UG_n , and highlight some of its interesting properties, including that the poset is isomorphic to B_n . In Theorem 11.4, we show how to obtain the weighted sum of perfect matchings of UG_n from a matrix product.

We then turn to generalized arcs and closed curves. Similarly to Musiker-Williams [32], we associate cluster algebra elements to these arcs and curves via the following definitions.

Definition 1.2. Let $\mathcal{O} = (S, M, Q)$ be an unpunctured orbifold with triangulation T and A be the corresponding generalized cluster algebra with principal coefficients with respect to $\Sigma_T = (\mathbf{x}_T, \mathbf{y}_T, B_T)$. Let γ be a generalized arc with generalized snake graph $G_{T,\gamma}$.

- If γ has a contractible kink, then $X_{\gamma,T}=-X_{\bar{\gamma},T}$ where $\bar{\gamma}$ is γ with this kink removed.
- Otherwise, we define

$$X_{\gamma,T} = \frac{1}{\operatorname{cross}(T,\gamma)} \sum_{P} x(P)y(P).$$

Definition 1.3. Let $\mathcal{O} = (S, M, Q)$ be an unpunctured orbifold with triangulation T and \mathcal{A} be the corresponding generalized cluster algebra with principal coefficients with respect to $\Sigma_T = (\mathbf{x}_T, \mathbf{y}_T, B_T)$. Let γ be a closed curve with generalized band graph $G_{T,\gamma}$.

- If γ is a contractible loop, $X_{\gamma,T} = -2$.
- If γ is isotopic to a curve which bounds a disk containing a unique orbifold point, then $X_{\gamma,T} = 2\cos(\pi/p) := \lambda_p$ where p is the order of the orbifold point in this disk.
- Otherwise, we define

$$X_{\gamma,T} = \frac{1}{\operatorname{cross}(T,\gamma)} \sum_{P} x(P)y(P),$$

where the sum is over good matchings of $G_{T,\gamma}$.

To verify that these are sensible definitions, in Section 12 we describe another way to build a cluster algebra element from an arbitrary arc or curve, building on the work of [32]. We break the arc (or curve) into smaller elementary steps, each of which has a corresponding 2×2 matrix, and then consider the appropriately ordered product of these matrices. In Theorem 13.12 of Section 13, we verify that the matrix formulation is consistent with the expansion formula from the snake graph. The advantage of the matrix viewpoint is that we are able to prove Proposition 14.3 in Section 14, which verifies that these cluster algebra elements satisfy the relations given by applying the skein relation to intersections and self-intersections. We also highlight a three-term skein relation, Proposition 14.4, from an intersection of pending arcs which resembles the generalized exchange polynomials in the generalized cluster algebras we consider.

Finally, in Section 15 we explore the relationship between punctures and orbifold points and show that some of the results of [30] and [32] for punctures can be recovered by treating a puncture as an orbifold point of order infinity.

2 Ordinary cluster algebras

Cluster algebras were originally introduced in 2000 by Fomin and Zelevinsky [17] to provide a concrete combinatorial framework for studying dual canonical bases and total positivity in semisimple groups. Cluster algebras are commutative rings with a distinguished family of generators, called *cluster variables*, which occur in distinguished collections of *n*-element subsets

 $\{x_1, \ldots, x_n\}$ called *clusters*. Clusters can be obtained from each other by an involutive process called *mutation*, which replaces a single cluster variable with a unique cluster variable which was not present in the original cluster. Through repeated mutation, one can recover the complete set of cluster variables.

Algebraically, mutation is given by a binomial exchange relations. The coefficients in these binomial exchange relations come from a choice of coefficient variables. Each cluster $\{x_1, \ldots, x_n\}$ has an associated set of coefficients $\{y_1, \ldots, y_n\}$, which are also related to each other via mutation. For more technical definitions, one good source is [20, Section 2].

Cluster algebras have a variety of notable properties – these famously include the *Laurent* phenomenon.

Theorem 2.1 ([17, Theorem 3.1]). Let \mathcal{A} be an arbitrary cluster algebra. The cluster variables x_1, \ldots, x_n can be expressed in terms of any cluster of \mathcal{A} as a Laurent polynomial with coefficients in \mathbb{ZP} .

The Laurent phenomenon becomes even more compelling with the addition of the *positivity* property.

Conjecture 2.2 (cf. [17, Section 3]). The coefficients of these Laurent polynomials are in fact non-negative.

Positivity was conjectured in Fomin and Zelevinsky's original paper [17] and later verified in a variety of cases, including: skew-symmetric cluster algebras [28], cluster algebras of surface type [30, 41, 42], acyclic (quantum) cluster algebras [3, 9, 25, 39], bipartite cluster algebras [33], and cluster algebras of geometric type [22]. Note that this last case encompasses all of the prior cases and is the most general setting in which a proof of the positivity conjecture is known.

Throughout, we will use the term *ordinary cluster algebra* to refer to this original definition due to Fomin and Zelevinsky.

2.1 Cluster algebras from surfaces

In 2008, Fomin, Shapiro, and D. Thurston showed that a subset of ordinary cluster algebras can be modeled by triangulations of bordered surfaces with marked points [15]. Marked points that appear on the interior of the surface are called *punctures*. We work primarily with unpunctured surfaces, but will note some connections to punctures in Section 15. For unpunctured surfaces, we quickly highlight some relevant portions of Fomin, Shapiro, and D. Thurston's construction and refer the reader to Section 2 of their paper for a much more detailed explanation.

Definition 2.3. An $arc \gamma$ on a surface (S, M) is a non-self-intersecting curve in S with endpoints in M that is otherwise disjoint from M and ∂S . Curves that are contractible onto ∂S or that cut out an unpunctured monogon or bigon are not considered arcs. Arcs are considered up to isotopy class.

Because arcs are considered up to isotopy, we have to be somewhat careful when thinking about the idea of intersections of arcs. Let γ and γ' be arbitrary arcs on S and α and α' denote arbitrary representatives of their isotopy classes. Then the *crossing number* $e(\gamma, \gamma')$ is the minimal number of crossings of each possible choice of α and α' . Two arcs γ and γ' are considered *compatible* if $e(\gamma, \gamma') = 0$. Similarly, if $T = \{\tau_1, \ldots, \tau_n\}$ is a triangulation of a surface, we define $e(\gamma, T) = \sum_{i=1}^{n} e(\gamma, \tau_i)$.

Definition 2.4. An *ideal triangulation* T of a surface is a maximal collection of pairwise compatible arcs (and boundary arcs).

Surfaces with ideal triangulations provide a useful combinatorial tool for studying certain cluster algebras, via the correspondence described in the following theorem.

Theorem 2.5 (Fomin-Thurston [16]). Given a surface with marked points, (S, M), there exists a unique cluster algebra $\mathcal{A} = \mathcal{A}(S, M)$ with the following properties: (1) the seeds are in bijection with tagged triangulations of (S, M); (2) the cluster variables are in bijection with tagged arcs in (S, M); and (3) the cluster variable x_{γ} corresponding to arc γ is given by the lambda length of γ , in terms of some initial triangulation.

In this dictionary, mutation of cluster variables in \mathcal{A} is equivalent to flipping arcs in the triangulation T. Each arc τ in T looks locally like the diagonal in a quadrilateral. Thus, the result of flipping τ in T is a new triangulation, $T' = (T - \{\tau\}) \cup \{\tau'\}$ where τ' is the unique other diagonal of the quadrilateral surrounding γ .

2.2 Snake graphs

Snake graphs were defined by Musiker, Schiffler, and Williams in order to give explicit combinatorial formulas for the cluster variables in any cluster algebra from a surface [30]. In doing so, they offered an alternate and combinatorial proof of positivity for cluster algebras from surfaces. For any fixed arc γ and triangulation T of a surface (S, M), they construct a graph $G_{T,\gamma}$ by gluing together tiles that encode the local geometry at each intersection between γ and arcs of the triangulation. The formula for the expansion of x_{γ} with respect to the cluster corresponding to T is then given in terms of perfect matchings of $G_{T,\gamma}$. We briefly review their construction for unpunctured surfaces, but refer the interested reader to Section 4 of their paper for the complete construction and many examples.

Let (S, M) be a bordered surface with triangulation T and γ be an ordinary arc (i.e., one without self-intersections) in S but not in T. Fix an orientation on γ and let s and t denote the starting and ending points of γ , respectively. Denote the intersection points of γ and T as $s = p_0, p_1, \ldots, p_{d+1} = t$, in order, and let τ_{ij} be the arc in T containing p_j . Denote the ideal triangles on either side of τ_{ij} as Δ_{j-1} and Δ_j .

Each intersection p_j is associated with a square tile G_j formed by gluing copies of Δ_{j-1} and Δ_j along the edge labeled τ_{i_j} . This can be done either so that both triangles have orientation matching Δ_{j-1} and Δ_j or both triangles have opposite orientation, hence there are two valid planar embeddings of each G_j . The tile G_j is said to have relative orientation rel $(G_j) = +1$ if the orientation of its triangles match the ideal triangles on S and rel $(G_j) = -1$ otherwise. Two of the edges of the triangle Δ_j are labeled τ_{i_j} and $\tau_{i_{j+1}}$; label the remaining edge as $\tau_{[\gamma_j]}$.

The graph $G_{T,\gamma}$ is then formed by gluing together subsequent tiles G_1, \ldots, G_d in order. Tiles G_j and G_{j+1} are glued along the edge labeled $\tau_{[\gamma_j]}$ after choosing planar embeddings \tilde{G}_j and \tilde{G}_{j+1} of the tiles such that rel $(\tilde{G}_j) \neq \text{rel}(\tilde{G}_{j+1})$. Gluing together all d tiles gives a graph $\bar{G}_{T,\gamma}$. The graph $G_{T,\gamma}$ can then be obtained from $\bar{G}_{T,\gamma}$ by removing the diagonal edge from each tile.

Before stating Musiker, Schiffler, and Williams' expansion formula, we need to review the following definitions and notation.

Definition 2.6 ([30, Definition 4.4]). For an ordinary arc γ crossing the sequence of arcs $\tau_{i_1}, \ldots, \tau_{i_d}$ in T, the *crossing monomial* of γ with respect to T is defined as

$$\operatorname{cross}(T,\gamma) = \prod_{j=1}^{d} x_{\tau_{i_j}}.$$

Definition 2.7 ([30, Definition 4.5]). A perfect matching P of a snake graph G which uses edges labeled $\tau_{i_1}, \ldots, \tau_{i_k}$ has weight $x(P) = x_{\tau_{i_1}} \cdots x_{\tau_{i_k}}$.

Definition 2.8 ([30, Definition 4.6]). $G_{T,\gamma}$ has exactly two perfect matchings that include only boundary edges; these are referred to as the *minimal* and *maximal* matchings of $G_{T,\gamma}$. The distinction between the two depends on the relative orientation of $G_{T,\gamma}$; if $rel(G_{T,\gamma}) = 1$ (respectively, -1), define e_1 and e_2 to be the edges that are immediately counterclockwise (respectively, clockwise) from the diagonal. The *minimal matching*, P_- , is defined to be the unique perfect matching that includes only boundary edges and does not include e_1 or e_2 . The *maximal matching* P_+ is the complementary perfect matching on boundary edges that includes e_1 and e_2 .

The cluster expansion formula from snake graphs involves the symmetric difference of an arbitrary perfect matching P with P_- , denoted $P \oplus P_-$. The edges of $P \oplus P_-$ are always a subgraph of $G_{T,\gamma}$ composed of potentially disjoint cycles, which encloses a finite set of tiles $\{G_{i_i}\}_{i \in J}$.

Definition 2.9 ([30, Definition 4.8]). Let $T = \{\tau_1, \ldots, \tau_n\}$ be an ideal triangulation of an unpunctured surface (S, M) and γ be an ordinary arc on (S, M). Let P be a perfect matching of $G_{T,\gamma}$ such that $P \ominus P_-$ encloses the set of tiles $\{G_{i_j}\}_{j \in J}$. The height monomial of P is

$$y(P) = \prod_{k=1}^{n} h_{\tau_k}^{m_k},$$

where m_k is the number of tiles in $\{G_{i_j}\}_{j\in J}$ with diagonal labeled τ_{i_j} and $h_{\tau_k}=y_{\tau_k}$.

Now, we are prepared to state the formula for obtaining Laurent expansions from snake graphs.

Theorem 2.10 ([30, Theorem 4.9]). Let (S, M) be a bordered surface with triangulation T, A be the corresponding cluster algebra with principal coefficients, and γ be an ordinary arc on S. Then x_{γ} can be written as a Laurent expansion in terms of the initial cluster variables as

$$x_{\gamma} = \frac{1}{\operatorname{cross}(T, \gamma)} \sum_{P} x(P)y(P),$$

where the sum ranges across all perfect matchings P of the snake graph $G_{T,\gamma}$.

Subsequently, Musiker and Williams extended the snake graph construction to handle generalized arcs, which may contain self-intersections, and closed curves [32]. Suppose γ is now a generalized arc. If γ is a contractible loop, then Musiker and Williams define $x_{\gamma} = 0$. If γ contains a contractible kink and $\overline{\gamma}$ denotes the corresponding arc with the kink removed, then they define $x_{\gamma} = (-1)x_{\overline{\gamma}}$. Musiker and Williams then show that Theorem 2.10 holds for generalized arcs. For closed curves, they define a corresponding cluster algebra element using a slight modification of snake graphs called band graphs. For details, see [32, Section 3].

The set of perfect matchings of a snake graph has a natural poset structure. Describing this structure makes use of twists, i.e. local moves on a perfect matching P where the horizontal edges of a single tile are replaced with the vertical edges of that tile, or vice versa. Musiker, Schiffler, and Williams [31] establish the following result about that poset structure, building on previous work by Propp on the poset structure of perfect matchings of bipartite planar graphs [38].

Theorem 2.11 ([31, Theorem 5.2]). Consider the set of all perfect matchings of a snake graph G and construct a graph whose vertices are labeled by these perfect matchings and which has an edge between two vertices if and only if the matchings corresponding to those vertices are obtainable from each other by a single twist. An edge corresponding to twisting a tile with diagonal edge τ_j is labeled y_j . This graph is the Hasse diagram of a distributive lattice, with minimal element P_- , which is graded by the degree of the height monomials associated with each matching.

2.3 Laminations

In the cluster algebra context, laminations were used by Fomin–D. Thurston [16] as a tool for tracking the coefficients of a cluster algebra from a surface using W. Thurston's [43] shear coordinates and theory of measured laminations. We will review only the relevant portion of their work (for unpunctured surfaces), but refer the reader either to Chapter 12 of their work for further details about laminations in this context, or to the work of Fock–Goncharov [14] or W. Thurston [43] for more details about measured laminations and their relationship to matrix mutations.

Definition 2.12 ([16, Definition 12.1]). Let (S, M) be an unpunctured bordered surface. An integral unbounded measured lamination (henceforth referred to as just a lamination) on S is a finite collection of non-self-intersecting and pairwise non-intersecting curves on S such that:

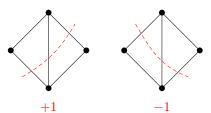
- each curve is either a closed curve or a non-closed curve with endpoints on umarked points on ∂S ,
- no curve bounds an unpunctured disk,
- and no curve with endpoints on ∂S is isotopic to a portion of the boundary containing either no or one marked point(s).

W. Thurston's shear coordinates [43] provide a coordinate system for these laminations.

Definition 2.13 ([16, Definition 12.2]). Let S be a surface with triangulation T and L be a lamination on S. For each arc $\gamma \in T$, the *shear coordinate* of L with respect to T is

$$b_{\gamma}(T, L) = \sum_{i} b_{\gamma}(T, L_{i}),$$

where the summation runs over all individual curves in L. The shear coordinates $b_{\gamma}(T, L_i)$ are defined as:



Tracking principal coefficients requires the notion of an elementary lamination.

Definition 2.14. The elementary lamination L_i associated to an arc τ_i in triangulation T is the lamination such that $b_{\tau_i}(T, L_i) = 1$ for $\tau_i \in T$ and $b_{\tau}(T, L_i) = 0$ for $\tau \notin T$.

An ordinary cluster algebra of surface type with principal coefficients corresponds to a triangulated surface with a lamination composed of all possible elementary laminations.

3 Generalized cluster algebras

3.1 Background

In 2014, Chekhov and Shapiro defined an extension of ordinary cluster algebras [17] without the restriction that exchange polynomials be strictly binomial [8]. Although other generalizations exist, these algebras are often referred to as *generalized cluster algebras* and we will adopt this nomenclature and will use the term *ordinary cluster algebra* to refer to the original definition

due to Fomin and Zelevinsky. Generalized cluster algebras were introduced in order to extend existing work on the Teichmüller spaces of Riemann surfaces with holes and orbifold points of order two and three to the more general case of Riemann surfaces with holes and orbifold points of arbitrary order [6, 7].

Many of the basic definitions for generalized cluster algebras follow the same structure as the corresponding definitions for ordinary cluster algebras, with differences arising as a result of the modified exchange relations. We briefly highlight the changes that will be relevant in this paper and refer the reader to [8] or [34] for more precise descriptions.

Because the exchange relations may now have arbitrarily many terms, describing a generalized cluster algebra requires specifying an additional piece of data: a collection of exchange polynomials (z_1, \ldots, z_n) where z_i specifies the exchange relation for a given cluster variable x_i . We do not describe the general rule for mutation of exchange polynomials (see [8] or [34]) because in subclass of generalized cluster algebra we discuss, the exchange polynomials are fixed under mutation. When an exchange polynomial z_k has degree one, mutation in direction k reduces to the definition of ordinary mutation. If all the exchange polynomials of a generalized cluster algebra have degree one, it reduces to an ordinary cluster algebra. Hence, ordinary cluster algebras can be understood as a subclass of generalized cluster algebras.

In their original paper, Chekhov and Shapiro prove that generalized cluster algebras exhibit the Laurent phenomenon.

Theorem 3.1 ([8, Theorem 2.5]). Let $\mathcal{A} = (\mathbf{x}, \mathbf{y}, B, \mathbf{Z})$ be an arbitrary generalized cluster algebra over \mathbb{P} . The cluster variables x_1, \ldots, x_n can be expressed in terms of any cluster of \mathcal{A} as a Laurent polynomial with coefficients in \mathbb{ZP} .

Further, they prove that a particular subclass of generalized cluster algebras exhibit positivity. It is important to note, however, that although this proof only applies to a subclass of generalized cluster algebras, positivity is widely expected to hold for all generalized cluster algebras.

Theorem 3.2 (cf. [8, Section 5]). Let A be any generalized cluster algebra whose exchange polynomials are all reciprocal and of degree at most two. Then its cluster variables can be expressed in terms of any cluster of A as Laurent polynomials with non-negative coefficients in \mathbb{ZP} .

Although generalized cluster algebras were defined relatively recently, they have already been the subject of quite a bit of study. This includes work by Nakanishi [34] on a subclass of generalized cluster algebras, for which he gives formulas expressing the cluster variables and coefficients in terms of c-vectors, g-vectors, and F-polynomials; work by Nakanishi and Rupel [35] in which they define the notion of a companion algebra to a generalized cluster algebra; and work by Paquette and Schiffler [37] on a related generalization with additional allowed types of exchange relations.

3.2 Orbifolds

An orbifold is a generalization of a manifold where the local structure is given by quotients of open subsets of \mathbb{R}^n under finite group actions. Orbifolds arose independently in many mathematical contexts, ranging from the theories of modular or automorphic forms [40] to 3-manifold theory [44], and so there are many possible phrasings for a definition. In the context of cluster algebras from orbifolds, we can simply think of orbifolds as surfaces with isolated singular points, referred to as *orbifold points*. In parallel with the classification of cluster algebras associated with triangulated surfaces [15, 16], Felikson, Shapiro, and Tumarkin established both a notion of triangulating orbifolds and a classification of cluster algebras from orbifolds [10]. In this section, we briefly review some nomenclature and definitions for triangulations of orbifolds that will be used in later sections. For more details and many examples, we refer the reader to [10, Section 4].

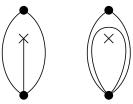
Definition 3.3. An orbifold \mathcal{O} is a triple (S, M, Q), where S is a bordered surface, M is a finite set of marked points, and Q is a finite set of orbifold points, such that: no point is both a marked point and an orbifold point (i.e., $M \cap Q = \emptyset$); all orbifold points are interior points of S; and each boundary component of S contains at least one marked point. For notational convenience, $\partial \mathcal{O}$ is often used to refer to ∂S .

Remark 3.4. Unlike in [11] where all orbifold points are weight 2 or $\frac{1}{2}$, our orbifold points are associated with positive integer orders, $p \geq 2$. Note that our orbifold points of order 2 have weight $\frac{1}{2}$ in the language of [11].

An orbifold point of order p has an associated constant $\lambda_p = 2\cos(\pi/p)$. In our context, λ_p arises geometrically from the length of diagonals in an equilateral p-gon which appears in a particular covering space called the p-fold cover [8, 26]. In the literature, it also appears in the work of Holm and Jørgensen on non-integral frieze patterns from polygon dissections [24].

Definition 3.5. An arc γ on an orbifold $\mathcal{O} = (S, M, Q)$ is a non-self-intersecting curve in S with endpoints in M that is otherwise disjoint from M, Q, and $\partial \mathcal{O}$. Curves that are contractible onto $\partial \mathcal{O}$ are not considered arcs. Arcs are considered up to isotopy class. An arc which cuts out an unpunctured monogon with exactly one point in Q is called a *pending arc*, while all other arcs are called *standard arcs*.

The two possible ways to draw pending arcs are shown below. We will prefer to draw pending arcs as cutting out unpunctured monogons which contain exactly one orbifold point, shown on the right hand side, as this is more geometrically suggestive. In particular, this makes it clear that if a pending arc crosses another arc, it necessarily does so an even number of times. We will sometimes refer to a pending arc as being *incident* to the orbifold point it encloses, in the spirit of the left hand side.

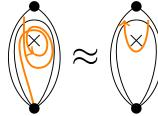


Definition 3.6. Two arcs are considered *compatible* if their isotopy classes contain non-intersecting representatives. A *triangulation* is a maximal collection of pairwise compatible arcs.

Note that in a triangulation, every pending arc is necessarily enclosed by a bigon with one orbifold point, or a monogon with two orbifold points. See [11, Fig. 4.1]. While in many pictures it appears that the pending arc is in a bigon, we can identify the two vertices to recover a monogon with two orbifold points. There is also the special case of a sphere with one marked point and three orbifold points, which has exactly one triangle made up of three pending arcs, as in [11, Fig. 3.5]. Our construction works in this special case as well.

We will also consider generalized arcs. Allowing self-intersections introduces the possibility of winding around orbifold points. By convention, we will consider counterclockwise winding to be positive and clockwise winding to be negative. A generalized arc exhibits modular behavior when winding around an orbifold point. For an orbifold point of order p, a winding arc can have up to p-1 self-intersections. Once the number of self-intersections reaches p, the arc is isotopic to an arc with no self-intersections – i.e., one that does not wind around the orbifold point at all. If a winding arc has k>p self-intersections, then it is isotopic to an arc with $k \mod p$ self-intersections and $\left\lfloor \frac{k}{p} \right\rfloor$ contractible kinks. The below diagram shows examples of possible winding behavior around an orbifold point of order 4.





For an orbifold point of order p, winding counter-clockwise with k self-intersections is isotopic to winding clockwise with (p-1)-k self-intersections. For convenience, we will use the phrasing "winding k times" to refer to winding with k self-intersections. So, for example, "winding 0 times" simply refers to crossing a pending arc twice with no self-intersections occurring between those crossings.

It is also possible to have closed curves with no self-intersections which we refer to as *loops*. A non-contractible loop is often called an *essential loop*.

Triangulated orbifolds can provide geometric realizations for some ordinary cluster algebras which cannot be realized as triangulated surfaces. This realization is due to Felikson, Shapiro, and Tumarkin, who describe a correspondence between skew-symmetrizable ordinary cluster algebras and triangulated orbifolds [11]. In a later paper, Felikson and Tumarkin generalize the bracelet, bangle, and band bases to ordinary cluster algebras from unpunctured orbifolds with at least two marked points on the boundary [12]. Çanakçi and Tumarkin later showed that assumption about the number of marked points on the boundary can be removed and extended the snake graph and band graph constructions to triangulated orbifolds which correspond to ordinary cluster algebras [5].

3.3 Generalized cluster algebras from orbifolds

Recall that a subset of ordinary cluster algebras have a geometric realization in terms of triangulated surfaces, as discussed in Section 2. Analogously, there exists a subset of generalized cluster algebras which can be realized geometrically as triangulated orbifolds. In these generalized cluster algebras, the exchange polynomials have the form $z_i = 1 + \lambda_p u + u^2$ if the cluster variable x_i corresponds to a pending arc incident to an orbifold point of order p or $z_i = 1 + u$ if x_i is a standard arc.

Triangulated orbifolds first arose in a cluster algebra context when Felikson, Shapiro, and Tumarkin [10, 11] studied *unfoldings* of skew-symmetrizable ordinary cluster algebras. Later, Chekhov and Shapiro [8] showed that mutations for orbifold points of order greater than two are given by trinomial exchange relations with reciprocal coefficients. Chekhov and Shapiro showed that both the Laurent phenomenon and positivity hold for such generalized cluster algebras using arguments similar to those given by Fomin and Zelevinsky [18, 19] for ordinary cluster algebras. Labardini-Fragoso and Velasco [26] showed that the generalized cluster algebras associated to polygons with a single orbifold point of order 3 are equivalent to Caldero-Chapoton algebras of quivers with relations arising from this polygon.

When working with triangulated orbifolds, it is often useful to consider some covering space. Which particular covering space is most useful varies depending on the application, but covering spaces that appear in the literature include the associated orbifolds of Felikson, Shapiro, and Tumarkin [10] and the polygonal p-fold covering of an orbifold with a single orbifold point of order p [8, 26].

3.4 Laminations

In [10, Section 6], Felikson, Shapiro, and Tumarkin extend Fomin and Thurston's work on laminations [16] in order to track coefficients for cluster algebras from orbifolds. Although they

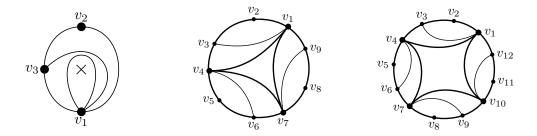


Figure 1. An example of a triangulated orbifold with a single orbifold point of order p (left) and the p-fold covering spaces for p = 3 (middle) and p = 4 (right).

define laminations on an object called an *associated orbifold* and we work with laminations on the original orbifold, much of their work transfers to our setting. We use their definition of a lamination on an orbifold.

Definition 3.7 ([10, Definition 6.1]). Let $\mathcal{O} = (S, M, Q)$ be an unpunctured orbifold. An integral unbounded measured lamination (henceforth just a lamination) on \mathcal{O} is a finite collection of non-self-intersecting and pairwise non-intersecting curves on \mathcal{O} such that:

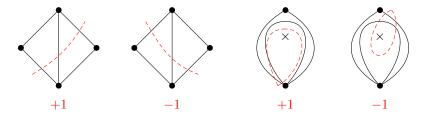
- Each curve is either a closed curve or a non-closed curve for which each end is either an unmarked point on the boundary of \mathcal{O} or an orbifold point in Q.
- No curve bounds an unpunctured disk or a disk containing a unique point of $M \cup Q$.
- No curve with both endpoints on the boundary of \mathcal{O} is isotopic to a portion of the boundary containing either no or one marked point(s).
- No two curves begin at the same orbifold point.

For the associated shear coordinates, however, we adopt a modified definition. The difference in our definition stems from the fact that we draw pending loops as arcs around orbifold points, rather than as having one endpoint at an orbifold point.

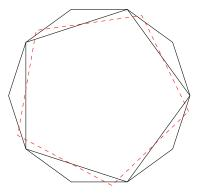
Definition 3.8. Let \mathcal{O} be an orbifold with triangulation T and L be a lamination on \mathcal{O} . For each arc $\gamma \in T$, the *shear coordinate* of L with respect to T is

$$b_{\gamma}(T, L) = \sum_{i} b_{\gamma}(T, L_{i}),$$

where the summation runs over all individual curves in L. The shear coordinates $b_{\gamma}(T, L_i)$ are defined as:



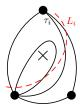
To understand why these are the natural shear coordinate definitions for pending arcs, consider the corresponding view in the covering space. A pending curve L_i for which $b_{\gamma}(T, L_i) = +1$ appears in the covering space as



Notice that each copy of the lamination L_i crosses a copy of the pending arc twice. One of these crossings contributes +1 to the shear coordinate and the other crossing contributes 0, for a net shear coordinate of +1. The picture for $b_{\gamma}(T, L_i) = -1$ is analogous.

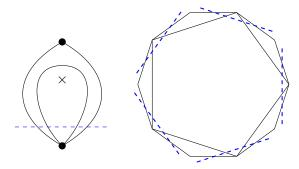
This extended shear coordinate definition then allows us to apply the usual definition of an elementary lamination to both standard and pending arcs.

Recall that if τ_i is a standard arc, the corresponding elementary lamination L_i can be found by shifting its endpoints clockwise. Similarly, if τ_i is a pending arc, then L_i can be found by shifting the singular endpoint clockwise. Examples of both are shown below.





Other types of crossings contribute 0 to the shear coordinate of the pending arc. If we look at these crossings in the cover, they resemble crossings in standard triangulations that contribute 0 to the shear coordinates.



However, these new elementary laminations associated to pending arcs will contribute 2 to a standard arc when they cross in a meaningful way. This contribution of 2 is also seen in generalized mutation rules.

On the left of Fig. 2, we have the elementary lamination associated to this triangulation. When we flip the pending arc, then the lamination associated to the pending arc intersects α nontrivially twice. This matches the result of mutating (with generalized mutation) the extended B-matrix associated to the lefthand picture at the index representing the pending arc. The third column and row correspond to the pending arc.

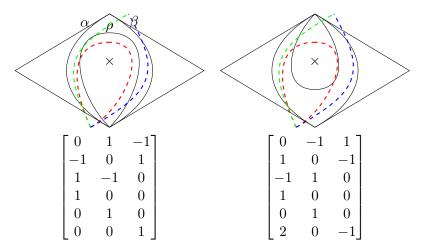


Figure 2. An example of how flipping a pending arc impacts the shear coordinates of a lamination. The lefthand side of the diagram is an example of an elementary lamination from a triangulated orbifold. This diagram is best viewed in color.

Remark 3.9. The mutation of the extended portion of the B-matrix resembles the result of mutating at an orbifold point of weight 2 in the sense of [11]. While the dynamics of our x-variables mimic those of orbifold points of weight $\frac{1}{2}$, the y-variables more closely resemble those from orbifold points of weight 2. This seems to follow from the duality between c-vectors and g-vectors [36].

4 Constructing snake graphs from orbifolds

In this section, we show how to construct a snake graph (respectively, a band graph) from an arc (closed curve) on a trianguated unpunctured orbifold. Later, we will verify that the weighted sum of perfect matchings gives the correct cluster variable in the case when γ is an arc, Theorem 1.1, and that for arbitrary γ , these satisfy skein relations, Proposition 14.3.

4.1 Tiles

If $\gamma = \tau_i$ for $1 \le i \le n$ (recall the final c - n arcs are boundary arcs), then G_{γ} is a single edge labeled with τ_i . Otherwise, γ must cross at least one arc in T.

Let $\tau_{i_1}, \ldots, \tau_{i_d}$ be the set of internal arcs of T that γ crosses, given a fixed orientation of γ . For each standard arc τ_{i_j} that γ crosses, we construct a square tile G_j by taking the two triangles that τ_{i_j} borders and gluing them along τ_{i_j} such that either both either the same orientation relative to \mathcal{O} . We say that the square tile produced has relative orientation +1 if the orientation of its triangles matches that of \mathcal{O} and -1 otherwise. We denote this as $\operatorname{rel}(G_j) = \pm 1$.





Next, we consider the case when τ_{ij} is a pending arc incident to an orbifold point of order p. If γ is a generalized arc who shares an endpoint with τ_{ij} , then it could be that γ only crosses τ_{ij} once. In this case, j=1 or j=k, and we use a square tile as before. However, the labels of some edges will be given by normalized Chebyshev polynomials, $U_{\ell}(x)$, evaluated at λ_p . Recall $\lambda_p = 2\cos(\pi/p)$.

Definition 4.1. We let $U_{\ell}(x)$ denote the ℓ -th normalized Chebyshev polynomial of the second kind, for $\ell \geq -1$. These are given by initial polynomials $U_{-1}(x) = 0$, $U_0(x) = 1$, and the recurrence,

$$U_{\ell}(x) = xU_{\ell-1}(x) - U_{\ell-2}(x).$$

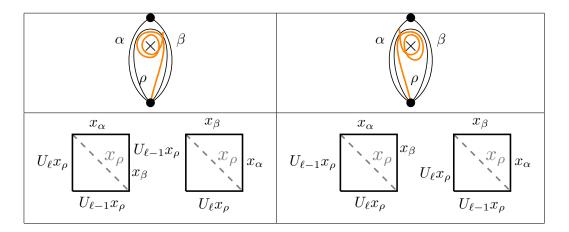
For instance, $U_1(x) = x$, $U_2(x) = x^2 - 1$, $U_3(x) = x^3 - 2x$. These polynomials are normalized as they can be recovered by evaluating the standard Chebyshev polynomials of the second kind at x/2.

The following lemma verifies that, up to sign, these labels are independent of increasing or decreasing the winding around an orbifold point by an integer multiple of its order.

Lemma 4.2. Evaluations of Chebyshev polynomials at λ_p are periodic, in the sense that $U_{k+p}(\lambda_p) = -U_k(\lambda_p)$. In particular, $U_{p-1}(\lambda_p) = -U_{-1}(\lambda_p) = 0$.

Lemma 4.2 can be readily proven using basic properties of Chebyshev polynomials. We see in Lemmas 13.3 and 13.4 that our statistics are still well-defined up to sign.

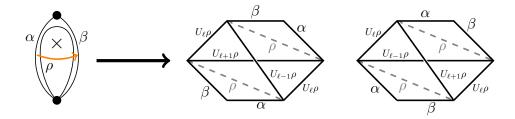
The edge labels of these tiles contain $U_{\ell}(\lambda_p)$ and $U_{\ell-1}(\lambda_p)$ where ℓ is the number of self-intersections of γ around the orbifold point. For concision, U_{ℓ} is used as shorthand for $U_{\ell}(\lambda_p)$ throughout the paper. Moreover, α and β may be standard or pending arcs. If one of these arcs is pending, then this is in fact a monogon enclosing two orbifold points.



Above, each tile on the left has positive orientation and the tile on the right has negative orientation. We can see this, for example, by comparing the relative orientation of edges labeled x_2 and x_a with τ_2 and τ_a .

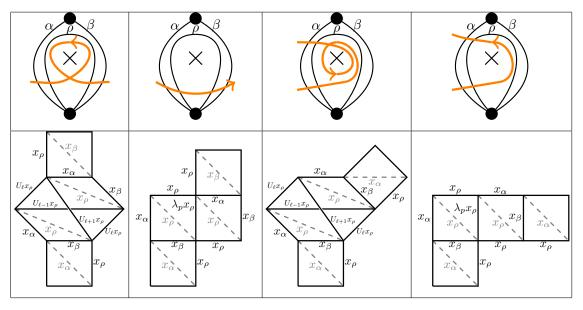
Remark 4.3. Musiker and Williams discuss a similar example in [32] with a puncture rather than an orbifold point. We compare these cases in Section 15.

In most cases, if γ crosses a pending arc τ_{ij} , it crosses it twice consecutively, so that $\tau_{ij} = \tau_{ij+1}$ or $\tau_{ij} = \tau_{ij-1}$. In this case, we introduce a hexagonal tile which accounts for both intersections. These hexagonal tiles also will have edges labeled by Chebyshev polynomials evaluated at λ_p , and we again let ℓ be the number of self-intersections of γ as it winds around the orbifold point. Because these hexagonal tiles can be thought of as "containing" two square tiles, we assign them a tuple of signs. A hexagonal tile has relative orientation (+,-) if the south-west triangle matches the orientation of the surface and the north-east triangle does not, as on the left hand side of the below diagram, and (-,+) otherwise, as on the right hand side.



In Section 11.1, we give a geometric intuition for why the edge labels $U_{\ell}\rho$, $U_{\ell+1}\rho$, and $U_{\ell-1}\rho$ appear in this particular arrangement on the hexagonal tiles. This geometric intuition is based on crossing diagonals in the p-fold cover. We formally justify these hexagonal tiles in Section 11, however, using matrix products associated to arcs, perfect matchings of abstract graphs, and Lemma 13.4.

We give puzzle pieces to construct a generalized snake graph from such an arc. Again, α and β could be standard or pending arcs.



Note that if $\ell=0$ (i.e., the arc does not intersect itself) then the edge labeled $U_{\ell-1}(\lambda_p)$ has weight 0. Thus, we can delete it and recover a standard snake graph with square tiles. We show side by side the general hexagonal tiles and the k=0 cases. By Lemma 4.2, this is also true if k=p-2. Moreover, if $\ell=p-1$, then two edges have weight zero and one has negative weight. Using the symmetry of an orbifold point, this is equivalent to not crossing the pending arc at all. Thus, we will assume that γ winds less than p-1 times around an orbifold point of order p to avoid including absolute values in our labels.

4.2 Gluing $G_{T,\gamma}$ puzzle pieces

To construct generalized snake graphs, we will glue together tiles corresponding to arcs crossed consecutively by γ . If γ crosses τ_i and τ_{i+1} consecutively, and τ_i and τ_{i+1} are distinct arcs, then these arcs form a triangle. Call the third arc in this triangle $\tau_{[i]}$. Then, we glue tiles G_i and G_{i+1} along the edge $\tau_{[i]}$. using the appropriate planar embeddings so $\operatorname{rel}(T, G_i) \neq \operatorname{rel}(T, G_{i+1})$. Note that this rule does not differentiate between standard and pending arcs. If G_i and G_{i+1} are either both square or both hexagonal, then the statement of the rule is clear. If G_i is square and G_{i+1} is hexagonal, then $\operatorname{rel}(T, G_{i+1})$ should be understood to mean the orientation of the south-west triangle of G_{i+1} . Likewise, if G_i is hexagonal and G_{i+1} square, then $\operatorname{rel}(T, G_i)$ should be understood to mean the orientation of the north-east triangle of G_i .

Because the choice of relative orientation for the first tile, G_1 , is not fixed, there are two valid planar embeddings of $G_{T,\gamma}$ for any γ . Our cluster expansion formula produces the same result for either choice of planar embedding, so the choice is unimportant. We also make a choice to glue the tiles so that our snake graphs travel from south-west to north-east; this also will not affect any statistics related to the snake graph.

Finally, we can construct generalized band graphs using the same ideas. Band graphs calculate the length of closed curves on a surface. Choose a point p on γ such that p does not lie on any arc in T or at an intersection of γ with itself. For simplicity, we require p to not be in the interior of a pending arc. Then, construct the snake graph for γ , picking an orientation and starting and ending at p. Because the first and last tile correspond to arcs bordering the same triangle, they will always have a common edge. We glue the first and tile along this edge, producing a graph which resembles an annulus or a Mobius strip.

Band graphs have the same associated statistics as snake graphs and a version of a perfect matching on a band graph, called a *good matching*, is defined similarly. Musiker and Williams note that a good matching of a band graph can always be obtained from a perfect matching of the original, unglued snake graph used to construct the band graph. To do so, one takes a perfect matching that uses at least one of the glued edges and deletes that glued edge. For further discussion and details, see [32, Section 3].

4.3 Cluster expansion formulas

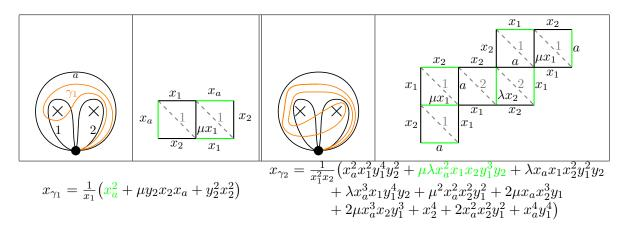
We use Musiker, Schiffler, and Williams' definitions for minimal and maximal matchings, the crossing monomial $cross(T, \gamma)$, and the weight x(P) and height monomial y(P) associated to a perfect matching P, as stated in Section 2.2. Using this language, we can establish the following theorem for Laurent expansions of arcs (both standard and pending), a more general version of Theorem 4.9 from [30].

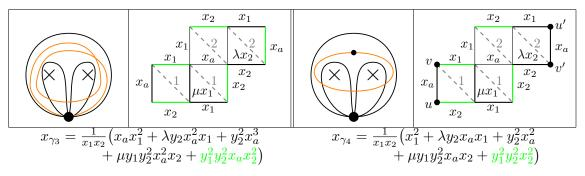
Theorem 4.4. Let $\mathcal{O} = (S, M, Q)$ be an unpunctured orbifold with triangulation T and A be the corresponding generalized cluster algebra with principal coefficients with respect to $\Sigma_T = (\mathbf{x}_T, \mathbf{y}_T, B_T)$. For an ordinary arc γ with generalized snake graph $G_{T,\gamma}$, the Laurent expansion of x_{γ} with respect to Σ_T is

$$[x_{\gamma}]_{\Sigma_T}^{\mathcal{A}} = \frac{1}{\operatorname{cross}(T, \gamma)} \sum_{P} x(P) y(P),$$

where the summation is indexed by perfect matchings of $G_{T,\gamma}$.

Example 4.5. The table below shows snake graphs for a variety of curves on the triangulated orbifold corresponding to $\mathcal{A} = (\mathbf{x}, \mathbf{y}, \begin{bmatrix} 0 & -1 \\ 1 & 0 \end{bmatrix}, (1 + \mu u + u^2, 1 + \lambda u + u^2))$.





Labels for arcs in the initial triangulation are only shown in the first orbifold diagram, but are consistent throughout. Snake graphs are shown for each (orange) curve γ_i , with one perfect matching and the corresponding term in the Laurent expansion highlighted. Both γ_1 and γ_2 are cluster variables of \mathcal{A} which can be obtained via the respective mutation sequences μ_1 and $\mu_2\mu_1$.

The second half of this example illustrates our results for generalized arcs and closed curves. Since γ_3 and γ_4 cross the same arcs in the same orientation, the shapes of the two associated graphs are the same. However, in the band graph associated to γ_4 , we identify u with u' and v with v'. In each graph, we have highlighted the maximal matching and the corresponding term in the Laurent expansion.

Note that in each example, our expression for x_{γ_i} is given after canceling a mutual factor from the crossing monomial and the numerator. Although the exact mutual factor depends on the curve being considered, cancellation of this type occurs whenever we cross pending arcs.

In the Sections 5 to 10 we prove Theorem 4.4 when γ is an ordinary arc. Then, x_{γ} is a cluster variable in the associated generalized cluster algebra. Moreover, we are able to lift γ to a construct a triangulated polygon where expansion formulas are already known. In Section 11.1, we explain why this tactic does not work for generalized arcs.

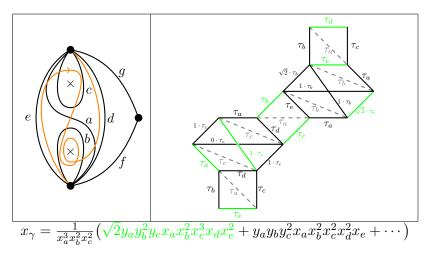


Figure 3. An example of a generalized snake graph from a triangulated orbifold with one orbifold point of order 3 (top) and one orbifold point of order 4 (bottom).

5 The lift $\widetilde{S_{\gamma}}$

In the following sections, let $\mathcal{O} = (S, M, Q)$ with triangulation $T = \{\tau_1, \dots, \tau_n, \tau_{n+1}, \dots, \tau_{n+c}\}$ where τ_1, \dots, τ_n are internal arcs and $\tau_{n+1}, \dots, \tau_{n+c}$ are boundary arcs. Let $\gamma \notin T$ be an arc on an orbifold, and pick an orientation of γ . Let $\tau_{i_1}, \dots, \tau_{i_d}$ be the arcs crossed by γ in order. Note that it is possible to have $j \neq k$ and $\tau_{i_k} = \tau_{i_j}$, since γ may cross a given arc in T multiple times. It is even possible to have $\tau_{i_j} = \tau_{i_{j+1}}$; this occurs only when τ_{i_j} is a pending arc.

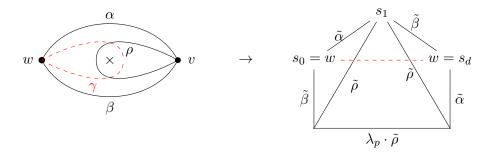
We define a polygon $\widetilde{S_{\gamma}}$ with triangulation $\widetilde{T_{\gamma}}$ which lifts the local configuration of \mathcal{O} and T around γ . The triangulation $\widetilde{T_{\gamma}}$ consists of arcs $\sigma_1, \ldots, \sigma_d, \sigma_{d+1}, \ldots, \sigma_{2d+3}$ where $\sigma_{d+1}, \ldots, \sigma_{2d+3}$ are boundary arcs. We also construct a lift of γ in $\widetilde{S_{\gamma}}$, denoted as $\widetilde{\gamma}$; in short, $\widetilde{\gamma}$ will be the arc in $\widetilde{S_{\gamma}}$ which crosses all arcs in $\widetilde{T_{\gamma}}$.

Musiker, Schiffler, and Williams gave a construction of $\widetilde{S_{\gamma}}$ and $\widetilde{T_{\gamma}}$ for the case where γ is an arc on a surface [30]. We describe an extension to their construction and refer the interested reader to their paper for details of the original construction. Essentially, they keep track of when consecutive arcs in T, τ_{i_j} and $\tau_{i_{j+1}}$, share a vertex on the right or on the left of γ . We will let t_j denote the vertex shared by τ_{i_j} and $\tau_{i_{j+1}}$. The corresponding consecutive arcs σ_j and σ_{j+1} in $\widetilde{T_{\gamma}}$ share a vertex, s_j , on the same side of $\widetilde{\gamma}$ and $\widetilde{S_{\gamma}}$ is constructed by gluing together the fans formed by sets of consecutive arcs in T which share a given vertex t_j . Musiker, Schiffler, and Williams also provide a projection map $\pi \colon \widetilde{T_{\gamma}} \to T$ such that $\pi(\sigma_j) = \tau_{i_j}$. This map also can be applied to boundary arcs in $\widetilde{S_{\gamma}}$; we will give a full definition of π in Section 7.

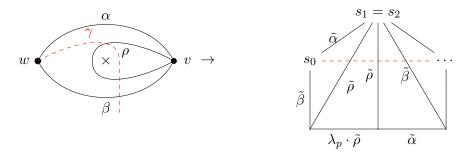
This construction can be used in the orbifold case when γ crosses consecutive standard arcs; what remains is to analyze the case when γ crosses a pending arc.

There are several possible configurations for this case. Let τ_{i_j} be a pending arc; then, τ_{i_j} is enclosed by a bigon or monogon with sides α and β . If this is a bigon, let v be the vertex shared by τ_{i_j} , α , and β and let w be the vertex only shared by α and β , as shown below. If this is a monogon, let v = w be the unique vertex shared by α , β and ρ . Our configuration of s_{j-1} , s_j , and s_{j+1} will depend on how γ interacts with the bigon.

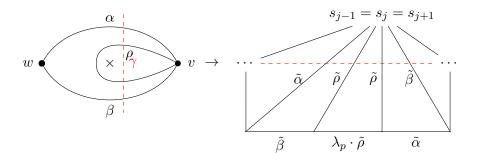
It could be that γ is the result of flipping ρ . In this case, d=2, $s_1=v$, and $\widetilde{S_{\gamma}}$ is a triangulated pentagon, as below. We label arcs σ_j with $\widetilde{\tau_k}$ if $\pi(\sigma_j)=\tau_k$.



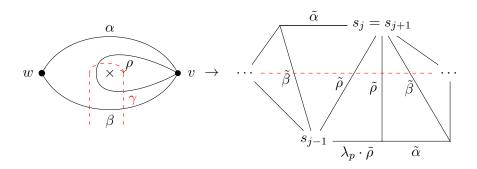
Next, consider the case where d>2 and τ_{i_1} or τ_{i_d} is a pending arc. Suppose, without loss of generality, that $\tau_{i_1}=\rho$ is a pending arc. Since, as an ordinary arc, γ necessarily crosses ρ twice, $\rho=\tau_{i_1}=\tau_{i_2}$. Then regardless of whether $\tau_{i_3}=\alpha$ or $\tau_{i_3}=\beta$, we set $s_1=s_2$. See below for the case where $\tau_{i_3}=\beta$.



Finally, we have two cases for when γ crosses the bigon twice. In this case, $d \ge 4$ and j > 1. If γ crosses both sides of the bigon, then $s_{j-1} = s_j = s_{j+1}$.



Alternatively, γ could cross the same side of the bigon both before and after crossing τ_{i_j} . That is to say, $\tau_{i_j} = \tau_{i_{j+1}}$ and $\tau_{i_{j-1}} = \tau_{i_{j+2}}$. If the first point of intersection between γ and $\tau_{i_{j-1}} = \tau_{i_{j+2}}$ is closer to v than the second point of intersection, then set $s_{j-1} = s_j$ and $s_{j+1} \neq s_j$; otherwise, set $s_j = s_{j+1}$ and $s_{j-1} \neq s_j$. See below for an example where $\tau_{i_{j-1}} = \tau_{i_{j+2}} = \beta$ and the second point of intersection is closer than the first.



Using these rules in addition to those in [30], we can construct $\widetilde{S_{\gamma}}$, a (d+3)-gon with triangulation $\widetilde{T_{\gamma}}$ consisting of d internal arcs and d+3 boundary arcs. The arc $\widetilde{\gamma} \in \widetilde{S_{\gamma}}$ crosses all arcs in $\widetilde{T_{\gamma}}$, and this pattern of crossings resembles the arcs that γ crosses in \mathcal{O} .

6 Quadrilateral and bigon lemmas

The machinery of our proof that $\phi_{\gamma}(x_{\widetilde{\gamma}}) = x_{\gamma}$ will be an induction on the number of crossings between γ and T. To that end, we provide a way to express x_{γ} in terms of x_{ζ_i} where all arcs ζ_i have less crossings with T than γ

This was accomplished in [30] by Lemma 9.1, known as the quadrilateral lemma. The quadrilateral specified in this lemma gives slightly weaker results when pending arcs are present, but still allows us to prove our expansion formula.

Lemma 6.1. Let T be a triangulation of an unpunctured orbifold \mathcal{O} and γ be a standard arc not in T. Then, there exists a quadrilateral α_1 , α_2 , α_3 , α_4 , of arcs in \mathcal{O} such that:

- γ and another arc, γ' , are the two diagonals of this quadrilateral,
- $e(\alpha_i, T) \leq e(\gamma, T)$, and
- $e(\gamma', T) < e(\gamma, T)$.

Moreover, if $e(\alpha_i, T) = e(\gamma, T)$ for some i, then α_i is a pending arc and $e(\alpha_j, T) < e(\gamma, T)$ for all $j \neq i$.

If γ , instead, is a pending arc, then there exists another pending arc, ρ , and a bigon composed of arcs β_1 and β_2 such that:

- γ and ρ are the two possible pending arcs contained within the bigon,
- $e(\beta_i, T) < e(\gamma, T)/2$, and
- $e(\rho, T) < e(\gamma, T)/2$.

Prior to the proof, we need to establish some notation. Let γ_1 and γ_2 be two arcs which intersect at a point b. This can be an end point of the arcs or not. Let a be another point on γ_1 and let c be another point on γ_2 . Then, $(a, b, c | \gamma_1, \gamma_2)$ denotes an arc which starts at a, is isotopic to γ_1 between a and b, is isotopic to γ_2 between b and c, and finally ends at c. We can generalize this notion to more arcs which consecutively intersect. We also let γ^- denote an arc that is isotopic to γ but has opposite orientation.

Proof. We will induct on $e(\gamma, T)$. We have two base cases. If $e(\gamma, T) = 1$, then γ must be a standard arc and is the result of flipping an arc $\tau \in T$, so γ is one diagonal in a quadrilateral which is entirely made up of arcs in T, and the other diagonal is τ .

The other base case is when γ is the result of flipping a pending arc ρ . Then, $e(\gamma, T) = 2$ and γ is a pending arc. It also must be that the arcs, β_1 , β_2 , making up the bigon about γ and ρ are in T as well.

Now, suppose first that $e(\gamma, T) = d$ and γ is a standard arc. Label the crossing points between γ and T by $1, 2, \ldots, d$. If τ , the arc that crosses γ at point $h = \lceil \frac{d}{2} \rceil$, is not a pending arc, then the construction from [30, Lemma 9.1] holds. However, if τ is a pending arc, and γ crosses τ in spots j_1, \ldots, j_r where $j_\ell = h$, then either the crossing point h+1 or h-1 is also on τ .

More explicitly, suppose $j_{\ell}+1=j_{\ell+1}=h+1$ and first let d be even, so that d=2h. Let $s(\gamma)$, $t(\gamma)$ be respectively the start and end of γ once we select an orientation. Moreover, suppose that we orient τ , the pending arc containing the intersection points j_{ℓ} , $j_{\ell+1}$ so that it visits j_{ℓ} before $j_{\ell+1}$. Then, assuming that $\ell > 1$, Musiker, Schiffler, and Williams [30] give the following explicit construction for the quadrilateral:

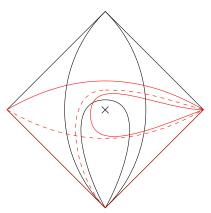
$$\alpha_{1} = (s(\gamma), j_{\ell-1}, j_{\ell}, s(\gamma) | \gamma, \tau, \gamma^{-}), \qquad \alpha_{2} = (s(\gamma), j_{\ell}, j_{\ell+1}, t(\gamma) | \gamma, \tau, \gamma),
\alpha_{3} = (t(\gamma), j_{\ell+1}, j_{\ell}, t(\gamma) | \gamma^{-}, \tau^{-}, \gamma), \qquad \alpha_{4} = (t(\gamma), j_{\ell}, j_{\ell-1}, s(\gamma) | \gamma^{-}, \tau^{-}, \gamma^{-}),
\gamma' = (s(\gamma), j_{\ell-1}, j_{\ell+1}, t(\gamma) | \gamma, \tau, \gamma).$$

From these descriptions of α_i , we can compute $e(\alpha_i, T)$, and similarly for γ' . We only highlight a few calculations as the rest are equivalent to the calculations in [30]:

$$e(\alpha_1, T) = (j_{\ell-1} - 1) + j_{\ell} < (h-1) + h < d,$$

$$e(\alpha_3, T) = (d - j_{\ell+1}) + (d - j_{\ell} + 1) = (d - (h+1)) + (d - h + 1) = d.$$

We can see that α_3 is a pending arc incident to the same orbifold point as τ . If instead $j_{\ell}-1=j_{\ell-1}=h-1$ and d is still even, then we will find that $e(\alpha_1,T)=e(\gamma,T)$ and α_1 will be a pending arc. One can check that $e(\alpha_i,T)< d$ for other i and $e(\gamma',T)< d$ in both these cases.



If d is odd, then we will again have that $e(\alpha_i, T) < e(\gamma, T)$ for all i if we follow the recipe for α_i given in [30].

Now, let γ be a pending arc, and let $\rho \in T$ be the pending arc to the same orbifold point as γ . First, note that $d = e(\gamma, T)$ is necessarily even. Let j, j+1 be the intersections of γ and ρ . Then, j = d/2. Orient ρ so that, like γ , it passes j before j+1. Define $\beta_1 = (s(\gamma), j_{\ell}, s(\rho)|\gamma, \rho^-)$ and $\beta_2 = (t(\gamma), j_{\ell+1}, t(\rho)|\gamma^-, \rho)$. We can check that all of these arcs cross arcs in T fewer times than γ :

- $e(\rho, T) = 0$ as $\rho \in T$,
- $e(\beta_1, T) = j 1 < \frac{d}{2}$,

•
$$e(\beta_2, T) = k - (j+1) < \frac{d}{2}$$
.

7 $\widetilde{A_{\gamma}}$ and ϕ_{γ}

We first define a map $\pi \colon \widetilde{S_{\gamma}} \to \mathcal{O}$. Then, we define a morphism, ϕ_{γ} between the algebras from these spaces and show it is an algebra homomorphism.

We define π from $\{\sigma_1, \ldots, \sigma_{2d+3}\}$ to $\{\tau_1, \ldots, \tau_{n+c}\}$, which will also define π on the marked points of each space. Recall that $\tau_{[i_k]}$ is the third side of the triangle formed by τ_{i_k} and $\tau_{i_{k+1}}$. For completeness, we define σ_a , σ_b to be the two boundary arcs in the first triangle that $\widetilde{\gamma}$ crosses where σ_b follows σ_a in the clockwise direction. Note that $\widetilde{\gamma}$ inherits an orientation based on the orientation of γ . We define τ_a and τ_b to be analogous arc in \mathcal{O} ; note that τ_a and τ_b are not necessarily on the boundary. Then, we define σ_w , σ_z to be the boundary arcs in the last triangle $\widetilde{\gamma}$ crosses where σ_z follows σ_w in the clockwise direction, and define τ_w and τ_z analogously in \mathcal{O} :

$$\pi(\sigma_j) = \begin{cases} \tau_{i_j}, & 1 \le j \le d, \\ \tau_{[\gamma_k]}, & j > d \text{ and } \sigma_j \text{ incident to } \sigma_k \text{ and } \sigma_{k+1}, \\ \tau_x, & \sigma_j = \sigma_x \text{ for } x \in \{a, b, w, z\}. \end{cases}$$

Let \mathcal{A} be the generalized cluster algebra from \mathcal{O} , as explained in Section 3.3. Let $\widetilde{A_{\gamma}}$ be the cluster algebra corresponding to the polygon $\widetilde{S_{\gamma}}$ with initial triangulation $\widetilde{T_{\gamma}} = \{\sigma_1, \ldots, \sigma_d, \sigma_{d+1}, \ldots, \sigma_{2d+3}\}$ where $\sigma_1, \ldots, \sigma_d$ are the arcs in the triangulation and images of the arcs that γ crosses in \mathcal{O} , and $\sigma_{d+1}, \ldots, \sigma_{2d+3}$ are boundary arcs. In $\widetilde{A_{\gamma}}$, let x_{σ_i} be the variable associated to σ_i . We treat the variables from boundary arcs, $x_{\sigma_{d+1}}, \ldots, x_{\sigma_{2d+3}}$, as coefficients. We also consider $\widetilde{A_{\gamma}}$ with principal coefficients $\{y_{\sigma_1}, \ldots, y_{\sigma_d}\}$; geometrically, we place an elementary (multi)-lamination $\{\widetilde{L_1}, \ldots, \widetilde{L_d}\}$ on $\widetilde{S_{\gamma}}$ where $\widetilde{L_i}$ is the elementary lamination from σ_i . Let $\mathbb{P} = \operatorname{Trop}(x_{\sigma_{d+1}}, \ldots, x_{\sigma_{2d+3}}, y_{\sigma_1}, \ldots, y_{\sigma_d})$ be the tropical semifield generated by these elements.

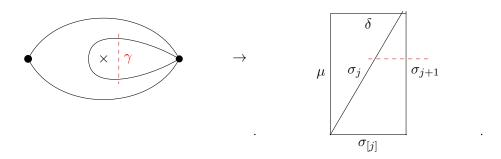
It is clear by construction that \widetilde{A}_{γ} is a type A_d , acyclic cluster algebra since the triangulation \widetilde{T}_{γ} has no internal triangles. Thus, we have the following proposition from Bernstein-Fomin-Zelevinsky.

Proposition 7.1 ([2, Corollary 1.21]). The algebra $\widetilde{A_{\gamma}}$ is the \mathbb{ZP} algebra with set of generators $\{x_{\sigma_1}, \ldots, x_{\sigma_d}, x'_{\sigma_1}, \ldots, x'_{\sigma_d}\}$, where $x'_{\sigma_k} = \mu_k(x_{\sigma_k})$, and relations generated by those of the form $x_{\sigma_k} x'_{\sigma_k}$.

We now construct a map, ϕ_{γ} , from $\widetilde{A_{\gamma}}$ to Frac(\mathcal{A}). First, we will describe what ϕ_{γ} does to the generators of $\widetilde{A_{\gamma}}$, which we found in Proposition 7.1. Then, we will prove that this map is indeed an algebra homomorphism by showing that it sends relations in $\widetilde{A_{\gamma}}$ to relations in \mathcal{A} . We eventually will show that $\phi_{\gamma}(x_{\widetilde{\gamma}}) = x_{\gamma}$.

In most cases, we define $\phi_{\gamma}(x_{\sigma_j}) = x_{\pi(\sigma_j)}$; the exception will be if $\sigma_j = \sigma_{[k]}$ for some $1 \leq k < d$ and $\pi(\sigma_k) = \pi(\sigma_{k+1}) = \rho$ is a pending arc in \mathcal{O} . In this case, if the orbifold point incident to σ_k is order p, we set $\phi_{\gamma}(x_{\sigma_j}) = \lambda_p x_{\rho}$. Regardless of whether $\pi(\sigma_j)$ is a pending arc or standard arc, we set $\phi_{\gamma}(y_{\sigma_j}) = y_{\pi(\sigma_j)}$.

Next, we need to define the image of ϕ_{γ} on the first mutations of the mutable variables in $\widetilde{A_{\gamma}}$. If $\pi(\sigma_j) \in T$ is a standard arc, then we set $\phi_{\gamma}(x'_{\sigma_j}) = x'_{\pi(\sigma_j)}$. If $\pi(\sigma_j) = \tau_{i_j}$ is a pending arc in T, then either $\pi(\sigma_{j-1}) = \pi(\sigma_j)$ or $\pi(\sigma_j) = \pi(\sigma_{j+1})$. Without loss of generality, assume the latter. Let δ and μ be the two other arcs in the quadrilateral in $\widetilde{T_{\gamma}}$ around σ_j such that δ is opposite of $\sigma_{[j]}$ in this quadrilateral.



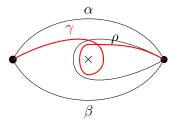
If $\sigma_{[j]}$ is counterclockwise of σ_j , as in the diagram above, then we define

$$\phi_{\gamma}(x_{\sigma_{j}'}) = \lambda_{p} \cdot \phi_{\gamma}(x_{\delta}) + \phi_{\gamma}(y_{\sigma_{j}}) \cdot \phi_{\gamma}(x_{\mu}) = \lambda_{p} \cdot x_{\pi(\delta)} + y_{\pi(\sigma_{j})} \cdot x_{\pi(\mu)}.$$

Otherwise, define

$$\phi_{\gamma}(x_{\sigma_i'}) = \lambda_p \cdot \phi_{\gamma}(y_{\sigma_i}) \cdot \phi_{\gamma}(x_{\delta}) + \phi_{\gamma}(x_{\mu}) = \lambda_p \cdot y_{\pi(\sigma_i)} \cdot x_{\pi(\delta)} + x_{\pi(\mu)}.$$

Remark 7.2. The expression $\lambda_p y_\rho \alpha + \beta$ is the result when you simplify the self-intersection of the arc below with the skein relation. Compare this with the arc with self-intersection we encounter when proving Proposition 14.4.



Proposition 7.3. The map ϕ_{γ} is an algebra homomorphism; that is, it maps relations in \widetilde{A}_{γ} to relations in \mathcal{A} .

Proof. First, let $\pi(\sigma_i)$ be a standard arc. Then, in $\widetilde{A_{\gamma}}$, we have a relation

$$x_{\sigma_i} x'_{\sigma_i} = y_{\sigma_i} \Pi_b x_b + \Pi_c x_c, \tag{7.1}$$

where b ranges over arcs which are immediately clockwise of σ_j in \widetilde{T}_{γ} and c ranges over arcs which are counterclockwise of σ_j . The image of this relation under ϕ_{γ} is

$$x_{\pi(\sigma_j)}x'_{\pi(\sigma_i)} = y_{\pi(\sigma_j)}\Pi_b x_{\pi(b)} + \Pi_c x_{\pi(c)}.$$
(7.2)

This is exactly the exchange relation for $x_{\pi(\sigma_j)}$ in \mathcal{A} .

Now assume $\pi(\sigma_j)$ is a pending arc in T, then x_{σ_j} has an exchange relation in $\widetilde{A_{\gamma}}$ akin to equation (7.1). Using prior notation, in the case where $\sigma_{[j]}$ is clockwise of σ_j , so that this exchange relation in $\widetilde{A_{\gamma}}$ is $x'_{\sigma_j}x_{\sigma_j} = y_{\sigma_j}x_{\delta}x_{\sigma_{[j]}} + x_{\sigma_{j+1}}x_{\mu}$, we have that ϕ_{γ} maps $x'_{\sigma_i}x_{\sigma_j}$ to the following:

$$(\lambda_p y_{\pi(\sigma_j)} x_{\pi(\delta)} + x_{\pi(\mu)}) x_{\pi(\sigma_j)} = \lambda_p y_{\pi(\sigma_j)} x_{\pi(\sigma_j)} x_{\pi(\delta)} + x_{\pi(\sigma_j)} x_{\pi(\mu)}.$$

Moreover, this is equivalent to $\phi_{\gamma}(y_{\sigma_j}x_{\delta}x_{\sigma_{[j]}} + x_{\sigma_{j+1}}x_{\mu})$ since $\phi_{\gamma}(x_{\sigma_{[j]}}) = \lambda_p x_{\pi(\sigma_j)}$. We see a similar relation when δ is counterclockwise of σ_j . In either case, this is simply an identity in \mathcal{A} . Thus, all relations in \widetilde{A}_{γ} are mapped to relations in \mathcal{A} .

Remark 7.4. It is reasonable that we send the exchange relation for a pre-image of a pending arc to an identity in Frac(A) since, if both σ_j and σ_{j+1} correspond to the same arc in \widetilde{S}_{γ} , it does not make sense to only mutate one of them.

8 Showing $\phi_{\gamma}(x_{\widetilde{\gamma}}) = x_{\gamma}$

In Section 7, we defined $\phi_{\gamma} \colon \widetilde{A_{\gamma}} \to \mathcal{A}$ on the generators of $\widetilde{A_{\gamma}}$ and showed that it is in fact an algebra homomorphism. Now, we will show that $\phi_{\gamma}(x_{\widetilde{\gamma}}) = x_{\gamma}$. In $\widetilde{S_{\gamma}}$, we already have expansion formulas thanks to [30] (and originally due to [29]). So, we can import the expansion formula for x_{γ} in \mathcal{A} via our map ϕ_{γ} .

Proposition 8.1. Let ϕ_{γ} be the map from the last section. Then, $\phi_{\gamma}(x_{\widetilde{\gamma}}) = x_{\gamma}$.

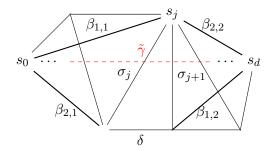
Proof. Our proof in the orbifold case will differ from the proof of the analogous result in the surface case [30, Theorem 10.1], in two ways. First of all, we need to prove this for the case when γ is a pending arc. Then, we need to take account for the case when γ is an standard arc and the resulting quadrilateral from the quadrilateral lemma, $\{\alpha_i\}$, is such that $e(\alpha_i, T) = e(\gamma, T)$ for some index i. Both of these cases will utilize Lemma 6.1. We work through these cases simultaneously using induction on $e(\gamma, T)$.

Let $e(\gamma, T) = d$. If d = 0, then $\gamma \in T$, and we already have that $\phi_{\gamma}(x_{\widetilde{\gamma}}) = x_{\pi(\widetilde{\gamma})} = x_{\gamma}$. If d = 1, then γ is a standard arc which crosses one other standard arc, and the statement follows from [30, Theorem 10.1].

Now, suppose that d > 1. First, consider the case where γ is a pending arc. Then d is necessarily even. Let $\rho \in T$ be the pending arc incident to the same orbifold point as γ . By Lemma 6.1, we can find β_1 , β_2 such that β_1 , β_2 form the bigon which contains the pending arcs ρ and γ , and $e(\beta_i, T) < \frac{d}{2}$. Suppose the orbifold point incident to γ is order p. Then, in \mathcal{A} , we have that $x_{\gamma}x_{\rho} = Y_1x_{\beta_1}^2 + Y_0\lambda_p x_{\beta_1}x_{\beta_2} + Y_{-1}x_{\beta_2}^2$, where we can compute Y_i by finding a sequence of flips from ρ to γ and performing the corresponding mutations in the cluster algebra. In Proposition 9.1, we will see that we can also compute these Y_i from the orientation of β_1 and β_2 and their intersections with the elementary lamination on \mathcal{O} .

We compare this with the scenario in the lift, S_{γ} . Recall S_{γ} is a polygon triangulated by σ_i , for $1 \leq i \leq d$. For $j = \frac{d}{2}$, we have that $\pi(\sigma_j) = \pi(\sigma_{j+1}) = \rho$. Moreover, in \mathcal{O} , the β_i only cross arcs in $\{\pi(\sigma_i)\}_i$, implying that $\widetilde{S_{\gamma}}$ already contains $\widetilde{S_{\beta_i}}$ and trivially contains $\widetilde{S_{\rho}}$ as $\rho \in T$. Thus, we can apply ϕ_{γ} to β_i and ρ , as all of these are arcs in the polygon $\widetilde{S_{\gamma}}$.

Due to the symmetry of arcs crossed by γ , there are two lifts of β_1 and β_2 to S_{γ} ; call them $\beta_{1,i}$, $\beta_{2,i}$ for i=1,2. Moreover, $\beta_{1,i}$, $\beta_{2,i}$, and $\sigma_{[j]}$ form a pentagon in S_{γ} , which is triangulated by σ_j and σ_{j+1} . Let $s_0=s(\widetilde{\gamma})$ and $s_d=t(\widetilde{\gamma})$ be the start and end of the arc $\widetilde{\gamma}$. Recall we define s_j to be the vertex shared by σ_j and σ_{j+1} . Let a_j (a_{j+1}) be the other vertex of σ_j (σ_{j+1}) . Note that $\pi(s_j)=\pi(a_j)=\pi(a_{j+1})$ since $\pi(\sigma_j)=\pi(\sigma_{j+1})$, and this arc is a pending arc. Then, up to changing indices, $\beta_{1,1}$ connects s_0 and s_j , and $\beta_{1,2}$ connects a_{j+1} and a_j . Similarly, $\beta_{2,1}$ connects s_0 and a_j , and $\beta_{2,2}$ connects s_j and s_d .



Using cluster algebra expansion formulas from triangulated polygons [30], in $\widetilde{A_{\gamma}}$ we have that $x_{\widetilde{\gamma}}x_{\sigma_{j}}x_{\sigma_{j+1}} = \widetilde{Y_{1}}x_{\beta_{1,1}}x_{\beta_{1,2}}x_{\sigma_{j}} + \widetilde{Y_{0}}x_{\beta_{1,1}}x_{\beta_{2,2}}x_{\delta} + \widetilde{Y_{-1}}x_{\beta_{2,1}}x_{\beta_{2,2}}x_{\sigma_{j+1}}$. The image of this relation under ϕ_{γ} is

$$\phi_{\gamma}(x_{\widetilde{\gamma}})x_{\rho}^{2} = \phi_{\gamma}(\widetilde{Y_{1}})x_{\beta_{1}}^{2}x_{\rho} + \phi_{\gamma}(\widetilde{Y_{0}})x_{\beta_{1}}x_{\beta_{2}}(\lambda_{p}x_{\rho}) + \phi_{\gamma}(\widetilde{Y_{-1}})x_{\beta_{2}}^{2}x_{\rho}$$

$$\implies \phi_{\gamma}(x_{\widetilde{\gamma}})x_{\rho} = \phi_{\gamma}(\widetilde{Y_{1}})x_{\beta_{1}}^{2} + \phi_{\gamma}(\widetilde{Y_{0}})\lambda_{p}x_{\beta_{1}}x_{\beta_{2}} + \phi_{\gamma}(\widetilde{Y_{-1}})x_{\beta_{2}}^{2}.$$
(8.1)

Comparing this with our generalized exchange relation, if we can show that $\phi_{\gamma}(\widetilde{Y}_i) = Y_i$, we can conclude that $\phi_{\gamma}(x_{\widetilde{\gamma}}) = x_{\gamma}$. We postpone this discussion of y-variables and laminations to Lemma 9.2 in the next section.

Now, let γ be an standard arc in \mathcal{O} with $d=e(\gamma,T)$. Since we are in an orbifold, it may be that the quadrilateral, $\{\alpha_i\}$, which we produce from Lemma 6.1, has a pending arc $\alpha=\alpha_i$ for some i, such that $e(\alpha,T)=d$. In this case, \widetilde{S}_{α} is not contained in \widetilde{S}_{γ} , but we can glue these polygons together as the intersection of arcs crossed by α and γ is nonempty. We may also need to glue \widetilde{S}'_{γ} onto this. Details about this gluing may be found in [30]. Denote this glued polygon \hat{S} . The advantage of this larger polygon is a preimage of our quadrilateral $\{\alpha_i\}$ with diagonals γ , γ' , lives in \hat{S} . We already showed that $\phi_{\alpha}(x_{\widetilde{\alpha}})=x_{\alpha}$, since α is a pending arc with $e(\alpha,T)=d$. By induction, we also know that $\phi_{\gamma}(x_{\widetilde{\gamma}'})=x_{\gamma'}$ and for the other α_i , $\phi_{\alpha_i}(x_{\widetilde{\alpha}_i})=x_{\alpha_i}$. In \hat{S} , by cluster expansion formulas from surfaces, we have the exchange relation $x_{\widetilde{\gamma}}x_{\widetilde{\gamma}'}=\widetilde{Y}_{+}x_{\widetilde{\alpha}_{1}}x_{\widetilde{\alpha}_{3}}+\widetilde{Y}_{-}x_{\widetilde{\alpha}_{2}}x_{\widetilde{\alpha}_{4}}$. The image of this relation under ϕ_{γ} is

$$\phi_{\gamma}(x_{\widetilde{\gamma}})x_{\gamma'} = \phi_{\gamma}\big(\widetilde{Y_{+}}\big)x_{\alpha_{1}}x_{\alpha_{3}} + \phi_{\gamma}\big(\widetilde{Y_{-}}\big)x_{\alpha_{2}}x_{\alpha_{4}}.$$

Again, we direct our reader to the next section for discussion of laminations on an orbifold and for now assume Lemma 9.2. By comparing the previous discussion to the Ptolemy relation in \mathcal{O} applied to the intersection of γ and γ' , we conclude that $\phi_{\gamma}(x_{\widetilde{\gamma}}) = x_{\gamma}$.

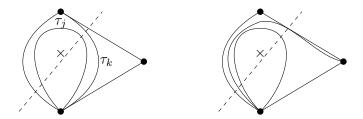
9 Laminations on an orbifold

We now show that the shear coordinates and elementary laminations for pending arcs defined in Section 3.4 correctly models the mutation of an extended B-matrix in a generalized cluster algebra. Let L_{i+n} be the elementary lamination from arc $\tau_i \in T$. Recall n is the number of arcs in the triangulation T.

Proposition 9.1. These shear coordinate rules for an orbifold agree with mutation of extended B-matrices in the associated generalized cluster algebra.

Proof. First, we show that the shear coordinate associated to a pending arc, τ_j changes when we flip an standard arc, τ_k , in the same way that the bottom half of the corresponding column (call it column j) of the extended B-matrix changes when we mutate at this index, k. The entry $b_{k,j}$ is positive if and only if τ_k is counterclockwise of τ_j . For a lamination L_i , with i > n,

the entry b_{ik} is positive if and only if L_i intersects the two arcs that are clockwise of τ_k . If both of these situations are true, then $\mu_k(b_{ij})$ will be given by $b_{ij} + b_{ik}b_{kj}$. In a picture, we can see that when we flip τ_k , it will change the bigon around τ_j , so that now L_i will intersect the bigon on the same side twice. This will increase the shear coordinate associated to L_i and τ_j . See picture below, where the shear coordinate $b_{\tau_j}(T, L)$ changes from 0 to 1. We can deal with the case where b_{ik} and b_{kj} are both negative similarly. If these entries are different signs or one is zero, it is clear from pictures that there will be no change to $b_{\tau_i}(T, L)$.



Next, we want to show that, when we flip a pending arc τ_i , all shear coordinates change according to generalized mutation rules. By set up, it is clear that the shear coordinates associated to that pending arc will flip signs. Recall other entries mutate by $\mu_i(b_{ik}) = b_{ik} + 2b_{ij}b_{jk}$ if both b_{ij} and b_{jk} are positive, $\mu_j(b_{ik}) = b_{ik} - 2b_{ij}b_{jk}$ if both b_{ij} and b_{jk} are negative, and no change otherwise. As before, b_{jk} is positive if and only if τ_j is counterclockwise of τ_k . For i > n, the entry b_{ij} is positive if and only if the lamination L_i intersects the side of the bigon around τ_i that is clockwise of τ_j as well as τ_j itself. Thus, both entries are positive if L_i intersects τ_k twice, both before and after intersecting τ_i . If τ_k is a pending arc, since we draw this as a loop L_i intersects τ_k four times, in two pairs. Moreover, the two intersections or pairs of intersections of L_i and τ_k could either both contribute -1, both contribute 0, or one of each contribution. We know that they cannot contribute +1 since L_i intersects τ_i , which is counterclockwise of τ_k . Then, when we flip τ_i , we change the quadrilateral or bigon around τ_k , depending on whether τ_k is standard or pending, which L_i intersects. Thus, we will change the shear coordinate associated to τ_k and L_i . Because of the two intersections or pairs of intersections, we will change by a multiple of two, as required in the generalized mutation rule. Fig. 2 illustrates one example of this situation. Notice that $b_{6,1}$ changes from 0 to 2.

Lemma 9.2. In the language of the previous section, $\phi_{\gamma}(\widetilde{Y}_i) = Y_i$.

Proof. Recall the expressions $\phi_{\gamma}(\widetilde{Y}_i)$ from equation (8.1).

First, let γ be a pending arc. Then, by the Bigon Lemma, we have a bigon β_1 , β_2 around γ and the arc $\rho \in T$ at the same orbifold point, such that $e(\beta_i, T) < e(\gamma, T)$. We saw that the pre-image of this bigon in $\widetilde{S_{\gamma}}$ is a pentagon. We want to show that the laminations $L_{\tau_{i_k}}$ contribute the same shear coordinates in the bigon as their pre-images, L_{σ_k} , contribute in the pentagon in $\widetilde{S_{\gamma}}$. However, since ρ is in the triangulation T, and accordingly its images σ_j and σ_{j+1} in $\widetilde{S_{\gamma}}$ are in the triangulation $\widetilde{T_{\gamma}}$, the only elementary laminations that will contribute nontrivially to the relations in either case will be those associated to ρ in \mathcal{O} , or σ_j , σ_{j+1} in $\widetilde{S_{\gamma}}$.

In $\widetilde{S_{\gamma}}$, we have a pentagon with sides $\beta_{1,1}$, $\beta_{1,2}$, the two pre-images of $\beta_1 \in \mathcal{O}$, $\beta_{2,1}$, $\beta_{2,2}$, the two pre-images of β_2 , and $\sigma_{[j]}$, the third arc in the triangle formed by σ_j and σ_{j+1} . This pentagon is triangulated by σ_j and σ_{j+1} , and the lift $\widetilde{\gamma}$ is the arc crossing both arcs in this triangulation. By using the skein relations with y-variables from [32] in $\widetilde{S_{\gamma}}$ twice, on these two intersections, we have the expansion

$$x_{\widetilde{\gamma}} = \frac{y_{\sigma_j} y_{\sigma_{j+1}} x_{\beta_{1,1}} x_{\beta_{1,2}} x_{\sigma_j} + y_{\sigma_{j+1}} x_{\beta_{1,1}} x_{\beta_{2,2}} x_{\sigma_{[j]}} + x_{\beta_{2,1}} x_{\beta_{2,2}} x_{\sigma_{j+1}}}{x_{\sigma_j} x_{\sigma_{j+1}}}$$

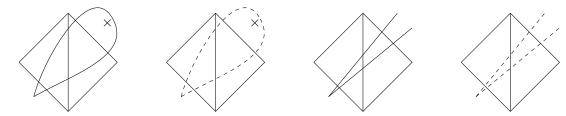
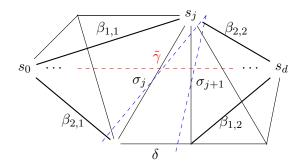


Figure 4. From left to right: A standard arc and a pending arc crossing, the elementary lamination from a pending arc and a standard arc crossing, and the lifts of these two scenarios to $\widetilde{S_{\gamma}}$.

and recalling that $\phi_{\gamma}(y_{\sigma_j}) = \phi_{\gamma}(y_{\sigma_{j+1}}) = y_{\rho}$, we see that our map ϕ_{γ} maps the y-variables as we hoped.



Next, let γ be an standard arc. From [30], we know that elementary laminations from standard arcs have the same local configuration about Q, the quadrilateral corresponding to γ and T from the quadrilateral lemma, and \widetilde{Q} , the lift of Q in $\widetilde{S_{\gamma}}$. We need to verify that the same is true for elementary laminations from pending arcs. Suppose that $\rho \in T$ is a pending arc with elementary lamination L_{ρ} , and $\sigma_{j}, \sigma_{j+1} \in \widetilde{T_{\gamma}}$ are the pre-images of ρ with elementary laminations L_{j}, L_{j+1} . In Fig. 9, on the left we show one example of intersections of ρ and L_{ρ} with Q, the quadrilateral from applying the quadrilateral lemma to γ and T. In this case, $b_{\gamma}(T, L_{\rho}) = 2$. On the right half we show first the intersections of σ_{j} and σ_{j+1} and then the intersections of L_{j} and L_{j+1} with \widetilde{Q} , the lift of Q to $\widetilde{S_{\gamma}}$. Here, $b_{\widetilde{\gamma}}(\widetilde{T_{\gamma}}, L_{j}) = b_{\widetilde{\gamma}}(\widetilde{T_{\gamma}}, L_{j+1}) = 1$. If y_{ρ}, y_{j} , and y_{j+1} are the y-variables associated to L_{ρ} , L_{j} and L_{j+1} respectively, then since $\phi_{\gamma}(y_{j}) = \phi_{\gamma}(y_{j+1}) = y_{\rho}$, we see that the contribution of laminations is consistent in \mathcal{O} and $\widetilde{S_{\gamma}}$ in this case. The cases $b_{\gamma}(T, L_{\rho}) = -2$ and $b_{\gamma}(T, L_{\rho}) = 0$ are similar as, again, the local configurations around γ and $\widetilde{\gamma}$ look the same.

10 Proof of cluster expansion formula

With the proof of Lemma 9.2, we are ready to complete our proof of Theorem 4.4.

Proof. In the statement of Theorem 4.4, we have a fixed orbifold $\mathcal{O} = (S, M, Q)$ with triangulation $T = \{\tau_1, \dots, \tau_n, \tau_{n+1}, \dots, \tau_{n+c}\}$ where τ_1, \dots, τ_n are internal arcs and $\tau_{n+1}, \dots, \tau_{n+c}$ are boundary arcs. This determines the corresponding generalized cluster algebra \mathcal{A} with principal coefficients with respect to the initial generalized seed $\Sigma_T = (\mathbf{x}_T, \mathbf{y}_T, B_T, \mathbf{z})$. For a given arc γ on \mathcal{O} , we defined the lifted triangulated polygon $\widetilde{S_{\gamma}}$, the lifted arc $\widetilde{\gamma}$, and lifted triangulation $\widetilde{T} = \{\sigma_1, \dots, \sigma_d, \sigma_{d+1}, \dots, \sigma_{2d+3}\}$ where $\sigma_1, \dots, \sigma_d$ are internal arcs and $\sigma_{d+1}, \dots, \sigma_{2d+3}$ are boundary arcs. The lift $\widetilde{S_{\gamma}}$ has an associated type A_d ordinary cluster algebra, $\widetilde{A_{\gamma}}$, where $d = e(\gamma, T)$. We then defined a projection map $\pi \colon \{\sigma_1, \dots, \sigma_{2d+3}\} \to \{\tau_1, \dots, \tau_{n+c}\}$, which in turn allowed us to

define an algebra homomorphism $\phi_{\gamma} \colon \widetilde{A_{\gamma}} \to \operatorname{Frac}(\mathcal{A})$; in general, ϕ_{γ} acts by $\phi_{\gamma}(x_{\sigma_{j}}) = x_{\pi(\sigma_{j})}$ and $\phi_{\gamma}(y_{\sigma_{j}}) = y_{\pi(\sigma_{j})}$ for all $\sigma_{j} \in \{\sigma_{1}, \ldots, \sigma_{2d+3}\}$. We noted that when γ crosses one or multiple pending $\operatorname{arc}(s)$, ϕ_{γ} will map some variables associated to boundary arcs in $\widetilde{S_{\gamma}}$ to constant multiples of the variables associated to these pending arcs in \mathcal{O} . These multiples are determined by the orders of orbifold points. Further, we proved in Proposition 8.1 that $\phi_{\gamma}(x_{\widetilde{\gamma}}) = x_{\gamma}$.

Because A_{γ} is a type A_d ordinary cluster algebra, we know from the work of Musiker, Schiffler, and Williams [30] that we can build a snake graph $G_{\widetilde{T},\widetilde{\gamma}}$ which has the cluster expansion for $x_{\widetilde{\gamma}}$ as the generating function for its perfect matchings. This cluster expansion for $x_{\widetilde{\gamma}}$ is in terms of the variables $x_{\sigma_1}, \ldots, x_{\sigma_{2d+3}}$ and $y_{\sigma_1}, \ldots, y_{\sigma_d}$. Hence, computing the cluster expansion for x_{γ} in Σ_T is equivalent to specializing the variables in the generating function for perfect matchings of $G_{\widetilde{T},\widetilde{\gamma}}$ using the homomorphism ϕ_{γ} .

By construction, the unlabeled graphs for $G_{\widetilde{T},\widetilde{\gamma}}$ and $G_{T,\gamma}$ are identical. Because $\phi_{\gamma}(x_{\sigma_j}) = x_{\pi(\sigma_j)}$, applying ϕ_{γ} sends most edges labeled σ_j in $G_{\widetilde{T},\widetilde{\gamma}}$ to edges labeled $\pi(\sigma_j)$ in $G_{T,\gamma}$. Similarly, diagonals labeled y_{σ_j} are sent to diagonals labeled $y_{\pi(\sigma_j)}$. Hence, applying ϕ_{γ} to the generating function for perfect matchings of $G_{\widetilde{T},\widetilde{\gamma}}$ yields the formula in the theorem statement, which is itself the generating function for perfect matchings of $G_{T,\gamma}$, as desired.


Now we have an expansion formula for arcs without self-intersections in an unpunctured orbifold \mathcal{O} . These correspond to cluster variables in the associated generalized cluster algebra \mathcal{A} . Arcs with self-intersections, i.e., generalized arcs – and closed curves do not correspond to cluster variables as they can never appear in a triangulation of \mathcal{O} . However, we can still use the rules in Section 4 to construct snake graphs from these arcs and curves. By applying the expansion formula to these snake graphs, we associate an element of \mathcal{A} to each generalized arc and closed curve. In the following sections, we will show that this association has desirable properties.

In order to study these arcs and curves, we will associate each with a product of 2×2 matrices, based on breaking up the path of the arc/curve into a sequence of "elementary steps". We can use another set of 2×2 matrices to help us compute weighted perfect matchings of graphs. We will show that these two sets of matrices are related. With these connections between arcs/curves, graphs, and matrices, we will be able to investigate properties of one object by studying another. In particular, we will use our matrix formulation to show that our expansion formula for generalized arcs and closed curves respects the skein relations. This work follows closely the work of Musiker–Williams [32], which does these same calculations in the case of a cluster algebra from a surface.

11 Universal snake graph

In [32], Musiker and Williams compared their snake graph formulas to formulas arising from multiplying together strings of 2×2 matrices. These 2×2 matrices came in two types, depending on whether the matrix corresponds to adding a tile to the east or north of a snake graph. We simplify the calculations and arguments of [32] by using universal tiles to build universal snake graphs. Accordingly, we use only one type of 2×2 matrix which includes both types in [32] as specializations. We will similarly see that the universal snake graph is made up of a combination of the pieces used to build standard snake graphs.

For any positive integer n, the n-tile universal snake graph, UG_n , encodes information about the perfect matchings of all n tile ordinary snake graphs, as well as those with extra diagonals that we encounter in the orbifold setting. We will make this statement make more precise. Below is the universal snake graph with 4 tiles UG_4 . The horizontal edges are labeled with a_j and the long diagonal edges, which are solid, are labeled with b_j . The dashed lines, labeled i_j , serve as labels for the individual tiles and cannot be used in a perfect matching.



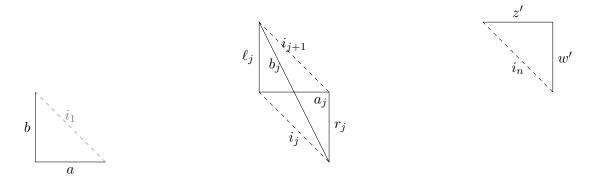
Note that we can glue a or b to w' or z' to obtain a universal band graph. Good matchings of universal band graphs are defined analogously to good matchings of standard band graphs.

If n is even, let w' = w and z' = z. Otherwise, w' = z and z' = w. As a heuristic, we label the last tile so that the matching of all boundary edges that uses edge a must also include w. We call this the *minimal matching* to be consistent with the standard snake graph case. The other matching consisting of only boundary edges will include edges b and z, and we call this the *maximal matching*.

We note that we can recover any snake graph we are interested in, as well as others, from the universal snake graph of the appropriate size.

- Specializing $a_j = 0$ or $b_j = 0$ at each j will recover an ordinary snake graph. Based on the correspondence between snake graphs and sign sequences noted in [4], we know that there are 2^{n-1} snake graphs with n tiles. This is also the number of ways to choose whether $a_j = 0$ or $b_j = 0$ for $j = 1, \ldots, n-1$.
- If we do not set $a_j = 0$ or $b_j = 0$ at some j, but $a_{j-1}b_{j-1} = 0$ and $a_{j+1}b_{j+1} = 0$, we recover a hexagonal tile as in Section 4.
- We do not have a geometric interpretation of a graph where $a_jb_j \neq 0$ and $a_{j+1}b_{j+1} \neq 0$, or a graph where $a_j = b_j = 0$.

Remark 11.1. We can think about the universal snake graph UG_n as constructed of two initial triangles and n-1 parallelograms with crossing diagonals,



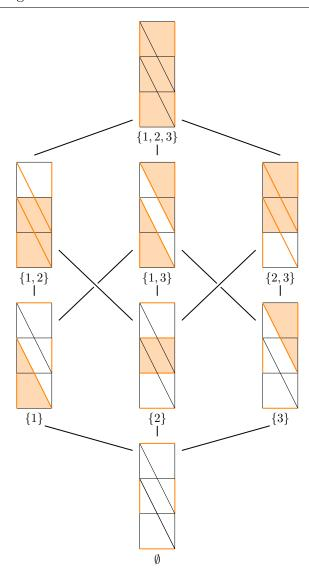


Figure 5. A Hasse diagram showing the poset of perfect matchings of UG_3 , ranked by height monomial. For each perfect matching, the enclosed tiles are shaded in orange.

These parallelograms are essentially a superposition of the north-pointing and east-pointing parallelograms in [32]. If $b_j = 0$, the parallelogram is genuinely north-facing, and if $a_j = 0$, it is east-facing.

We also verify some simple properties about this graph and its perfect matchings. First, we explain how to extend the definition of a *twist* to the more complicated tiles in UG_n . As in the case of ordinary snake graphs (Theorem 2.11), twisting induces a poset structure on the set of perfect matchings of UG_n . In Lemma 11.2, we see that this poset structure has a simple description.

If a perfect matching uses edges ℓ_{j-1} (set $\ell_0 = b$) and r_j (set $r_n = w'$) for $1 \le j \le n$, we twisting at tile j is accomplished by replacing those edges with the edges a_{j-1} (set $a_0 = a$) and a_j (set $a_n = z'$). This twist results in another valid perfect matching of UG_n . If a perfect matching instead uses edges ℓ_j (set $\ell_n = z'$) and r_{j-1} (set $r_0 = a$), for $1 \le j \le n$, then twisting at tile j is accomplished by replacing those edges with the edges b_{j-1} (set $b_0 = b$) and b_j (set $b_n = w'$). Both types of local move are referred to as a twist at tile j.

The poset of perfect matchings of UG_n has some of the same basic properties as the ordinary case described in Section 2.2 – that is, the covering relation is given by a twist at single tiles, and

the poset rank function is given by the degree of the associated height monomials. As before, the height monomial for a given perfect matching P can be determined by viewing the labels of tiles enclosed by cycles in the symmetric difference $P \ominus P_{-}$. Note that we consider a tile to be "enclosed" by a cycle if the dashed line marking the tile is inside the cycle.

Lemma 11.2.

- 1. UG_n has 2^n perfect matchings.
- 2. The poset of perfect matchings of UG_n is isomorphic to the poset of subsets of $\{1, \ldots, n\}$ ordered by inclusion, B_n . This isomorphism sends a subset $\{i_1, \ldots, i_k\}$ to the matching with weight $y_{i_1} \cdots y_{i_k}$.

Proof. Part 1 is implied by part 2, so we only prove part 2. This is done by induction. It is clear that the claim holds for UG_1 , as this snake graph is a single tile with only a minimal and maximal matching. The maximal matching covers the minimal matching in the corresponding poset.

Now, suppose our claim holds for UG_{k-1} , and consider the poset of perfect matchings of UG_k . This contains a subposet of all matchings using the edge w; the minimal matching is in this subposet. Such matchings cannot use edges z and either cannot use ℓ_{k-1} or r_{k-1} , depending on the parity of k. If we remove z, w and either r_{k-1} or ℓ_{k-1} from UG_k , we have a graph isomorphic to UG_{k-1} ; hence, the subposet of matchings using w is isomorphic to the poset of perfect matchings of UG_{k-1} .

The remaining elements of UG_k necessarily use z. The minimal element of this subposet is the perfect matching obtained by twisting the minimal matching at tile i_k . For the same reasons as for the matchings using w, this subposet is isomorphic to the poset of perfect matchings of UG_{k-1} .

Since the poset corresponding to perfect matchings of UG_{k-1} is isomorphic to B_{k-1} , and UG_k consists of exactly two disjoint subposets isomorphic to UG_{k-1} in the way described, we have that UG_k is isomorphic to B_k . Following our same induction, we can show the second statement of part 2; the subposet of matchings using w corresponds to subsets of $\{1, \ldots, k\}$ which do not include k while the subposet of matchings using z corresponds to subsets which do include k.

Along with the y_i variables from the poset structure of perfect matchings on UG_n , for each edge, η in the graph, we associate a formal variable x_{η} . Of course, when these graphs come from a surface, these variables will be cluster variables. We associate a product of matrices to UG_n for each n. These products will encode all weighted perfect matchings of UG_n . Let $MG_1 = \begin{bmatrix} 1 & 0 \\ 0 & 1 \end{bmatrix}$. Then, for $n \geq 2$,

$$MG_n := m_{n-1} \cdots m_1 = \cdots \begin{bmatrix} \frac{x_{\ell_3}}{x_{i_3}} & y_3 x_{b_3} \\ \frac{x_{a_3}}{x_{i_3} x_{i_4}} & y_3 \frac{x_{r_3}}{x_{i_4}} \end{bmatrix} \begin{bmatrix} \frac{x_{r_2}}{x_{i_2}} & y_2 x_{a_2} \\ \frac{x_{b_2}}{x_{i_2} x_{i_3}} & y_2 \frac{x_{\ell_2}}{x_{i_3}} \end{bmatrix} \begin{bmatrix} \frac{x_{\ell_1}}{x_{i_1}} & y_1 x_{b_1} \\ \frac{x_{a_1}}{x_{i_1} x_{i_2}} & y_1 \frac{x_{r_1}}{x_{i_2}} \end{bmatrix},$$

where the last terms depend on the parity of n. Explicitly,

$$m_j := egin{bmatrix} \left[egin{array}{cccc} rac{x_{\ell_j}}{x_{i_j}} & y_j x_{b_j} \\ rac{x_{a_j}}{x_{i_j} x_{i_{j+1}}} & y_j rac{x_{r_j}}{x_{i_{j+1}}}
ight] & ext{for odd } j, \ \left[egin{array}{cccc} rac{x_{r_j}}{x_{i_j}} & y_j x_{a_j} \\ rac{x_{b_j}}{x_{i_j} x_{i_{j+1}}} & y_j rac{x_{\ell_j}}{x_{i_{j+1}}}
ight] & ext{for even } j. \end{cases}$$

We show that the graphs UG_n and the matrices MG_n satisfy the same relationship as Proposition 5.5 of [32].

Proposition 11.3. The matrix MG_n is given by $MG_n = \begin{bmatrix} A_n & B_n \\ C_n & D_n \end{bmatrix}$ where

$$A_{n} = \frac{\sum_{P \in S_{A}} x(P)y(P)}{(x_{i_{1}} \cdots x_{i_{n-1}})x_{a}x_{w}}, \qquad B_{n} = \frac{\sum_{P \in S_{B}} x(P)y(P)}{(x_{i_{2}} \cdots x_{i_{n-1}})x_{b}x_{w}},$$

$$C_{n} = \frac{\sum_{P \in S_{C}} x(P)y(P)}{(x_{i_{1}} \cdots x_{i_{n}})x_{a}x_{z}y_{i_{n}}}, \qquad D_{n} = \frac{\sum_{P \in S_{D}} x(P)y(P)}{(x_{i_{2}} \cdots x_{i_{n}})x_{b}x_{z}y_{i_{n}}},$$

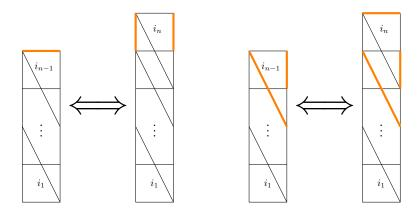
where S_A is the set of matchings using a and w (this includes the minimal matching), S_B is the set of matchings using b and w, S_C is the set of matchings using a and z, and S_D is the set of matchings using b and z (this includes the maximal matching).

Proof. The proof proceeds by induction. The statement clearly holds for n = 1 or n = 2. Now, suppose it holds for n - 1, and consider the graph UG_n . Suppose that n is even. Then, we have that

$$\begin{split} MG_{n} &= \begin{bmatrix} \frac{x_{\ell_{n-1}}}{x_{i_{n-1}}} & y_{n-1}x_{b_{n-1}} \\ \frac{x_{a_{n-1}}}{x_{i_{n-1}}x_{i_{n}}} & y_{n-1}\frac{x_{r_{n-1}}}{x_{i_{n}}} \end{bmatrix} \begin{bmatrix} \frac{x_{r_{n-2}}}{x_{i_{n-2}}} & y_{n-2}x_{a_{n-2}} \\ \frac{x_{b_{n-2}}}{x_{i_{n-2}}} & y_{n-2}\frac{x_{\ell_{n-2}}}{x_{i_{n-1}}} \end{bmatrix} \cdots \\ &\times \begin{bmatrix} \frac{x_{r_{2}}}{x_{i_{2}}} & y_{2}x_{a_{2}} \\ \frac{x_{b_{2}}}{x_{i_{2}}} & y_{2}\frac{x_{\ell_{2}}}{x_{i_{3}}} \end{bmatrix} \begin{bmatrix} \frac{x_{\ell_{1}}}{x_{i_{1}}} & y_{1}x_{b_{1}} \\ \frac{x_{a_{1}}}{x_{i_{1}}} & y_{1}\frac{x_{r_{1}}}{x_{i_{2}}} \end{bmatrix} \\ &= \begin{bmatrix} \frac{x_{\ell_{n-1}}}{x_{i_{n-1}}} & y_{n-1}x_{b_{n-1}} \\ \frac{x_{a_{n-1}}}{x_{i_{n-1}}} & y_{n-1}x_{b_{n-1}} \\ \frac{x_{a_{n-1}}}{x_{i_{n-1}}x_{i_{n}}} & y_{n-1}\frac{x_{r_{n-1}}}{x_{i_{n}}} \end{bmatrix} M_{n-1} = \begin{bmatrix} \frac{x_{\ell_{n-1}}}{x_{i_{n-1}}} & y_{n-1}x_{b_{n-1}} \\ \frac{x_{a_{n-1}}}{x_{i_{n-1}}x_{i_{n}}} & y_{n-1}\frac{x_{r_{n-1}}}{x_{i_{n}}} \end{bmatrix} \begin{bmatrix} A_{n-1} & B_{n-1} \\ C_{n-1} & D_{n-1} \end{bmatrix} \\ &= \begin{bmatrix} \frac{x_{\ell_{n-1}}}{x_{i_{n-1}}} A_{n-1} + y_{n-1}x_{b_{n-1}}C_{n-1} & \frac{x_{\ell_{n-1}}}{x_{i_{n-1}}} B_{n-1} + y_{n-1}x_{b_{n-1}}D_{n-1} \\ \frac{x_{a_{n-1}}}{x_{i_{n-1}}x_{i_{n}}} A_{n-1} + y_{n-1}\frac{x_{r_{n-1}}}{x_{i_{n}}} C_{n-1} & \frac{x_{a_{n-1}}}{x_{i_{n-1}}x_{i_{n}}} B_{n-1} + y_{n-1}\frac{x_{r_{n-1}}}{x_{i_{n}}} D_{n-1} \end{bmatrix}. \end{split}$$

Consider the subgraph consisting of tiles i_1, \ldots, i_{n-1} as the graph UG_{n-1} . Since n is even, the edge that would be labeled w in this embedded copy of UG_{n-1} (which we call w_{n-1}) is labeled a_{n-1} in UG_n . Similarly, the edge labeled r_{n-1} in UG_n would be labeled z in UG_{n-1} and so we call this edge z_{n-1} .

Let S'_A , S'_B , S'_C , S'_D be the sets of matchings satisfying the description in the proposition for the specified subgraph UG_{n-1} . Then, we have that all matchings in S_A correspond either to a matching in S'_A or in S'_C via the following correspondence. Matchings in S_A use both a and w; because n is even, they must also use either ℓ_{n-1} or b_{n-1} . If one of these matchings uses ℓ_{n-1} , it uniquely corresponds to a matching of UG_{n-1} which uses $a_{n-1} = w_{n-1}$; such a matching belongs to S'_A . If it uses b_{n-1} , then it uniquely corresponds to a matching of UG_{n-1} which uses $r_{n-1} = z_{n-1}$; this matching of UG_{n-1} belongs to S'_C .



We can then consider the weights of each matching. If a matching uses the edge ℓ_{n-1} , then its symmetric difference with the minimal matching of UG_n cannot enclose the tile labeled i_n . Hence, its weight must be equal to the weight of the corresponding perfect matching in S'_A . If the matching instead uses the edge b_{n-1} , then its symmetric difference with the minimal matching must enclose the tile labeled i_n , so its weight is given by $y_{i_{n+1}}$ (weight of corresponding matching from S'_C). Therefore, the set of matchings in S_A satisfies the relationship

$$A_n = \frac{x_{\ell_{n-1}}}{x_{i_{n-1}}} A_{n-1} + y_{n-1} x_{b_{n-1}} C_{n-1}.$$

The remaining arguments for the other matrix entries and the case where n is odd are very similar, so are not reproduced here.

By considering several specializations, we can apply Proposition 11.3 to band graphs. Note that, while abstractly we can glue a or b to w or z to form a band graph, in order to get a graph which would come from a surface we must either glue a to z or b to w. In the first case, if the graph is from a closed curve on a surface, then we would also have $b = i_n$ and $w = i_1$. If we glue b to w, then $a = i_n$ and $z = i_1$. See Fig. 5 in [32].

Theorem 11.4. Let UG_n be a universal snake graph on n tiles. Then, we can express its sum of weighted perfect matchings by

$$\sum_{P} x(P)h(P) = x_{i_1} \cdots x_{i_n} \operatorname{ur} \left(\begin{bmatrix} \frac{x_w}{x_{i_n}} & x_z y_{i_n} \\ \frac{-1}{x_z} & 0 \end{bmatrix} M_n \begin{bmatrix} 0 & x_a \\ \frac{-1}{x_a} & \frac{x_b}{x_{i_1}} \end{bmatrix} \right),$$

where ur returns the upper right entry of a matrix.

Now, let G be the result of gluing a and z in UG_n , and setting $b = i_n$ and $w = i_1$. Then, we can express its sum of weighted perfect matchings by

$$\sum_{P} x(P)h(P) = x_{i_1} \cdots x_{i_n} \operatorname{tr} \left(\begin{bmatrix} \frac{x_{i_1}}{x_{i_n}} & x_a y_{i_n} \\ 0 & \frac{y_{i_n} x_{i_n}}{x_{i_1}} \end{bmatrix} M_n \right).$$

Similarly, if G is the result of gluing b and w in UG_n and setting $a = i_n$ and $z = i_1$, then

$$\sum_{P} x(P)h(P) = x_{i_1} \cdots x_{i_n} \operatorname{tr} \left(\begin{bmatrix} \frac{x_{i_1}}{x_{i_n}} & 0\\ \frac{x_{i_n}}{x_{b}} & \frac{y_{i_n} x_{i_n}}{x_{i_1}} \end{bmatrix} M_n \right).$$

Proof. For the case of UG_n , by using A_n , B_n , C_n , D_n as in Proposition 11.3, we find that

$$\operatorname{ur}\left(\begin{bmatrix} \frac{x_{w}}{x_{i_{n}}} & x_{z}y_{i_{n}} \\ \frac{-1}{x_{z}} & 0 \end{bmatrix} M_{n} \begin{bmatrix} 0 & x_{a} \\ \frac{-1}{x_{a}} & \frac{x_{b}}{x_{i_{1}}} \end{bmatrix}\right)$$

$$= \frac{x_{a}x_{w}}{x_{i_{n}}} A_{n} + \frac{x_{b}x_{w}}{x_{i_{1}}x_{i_{n}}} B_{n} + x_{a}x_{z}y_{i_{n}} C_{n} + \frac{x_{b}x_{z}y_{i_{n}}}{x_{i_{n}}} D_{n}.$$
(11.1)

From the definition of A_n , we see that

$$\frac{x_a x_w}{x_{i_n}} A_n = \frac{\sum_{P \in S_A} x(P) h(P)}{x_{i_1} \cdots x_{i_n}}.$$

A very similar statement is true for the terms of B_n , C_n , and D_n . Since the sets S_A , S_B , S_C , and S_D partition all perfect matchings of UG_n , the proof is complete.

Next, consider the case where we obtain G by gluing a and z in UG_n and make appropriate specializations. A good matching of this graph is one which could be extended to a perfect matching of UG_n by adding a or z. Thus, the matchings from A_n , C_n , and D_n all descend to good matchings of G. We expand the trace,

$$\operatorname{tr}\left(\begin{bmatrix} \frac{x_{i_1}}{x_{i_n}} & y_{i_n} x_a \\ 0 & \frac{y_{i_n} x_{i_n}}{x_{i_1}} \end{bmatrix} M_n \right) = \frac{x_{i_1}}{x_{i_n}} A_n + y_{i_n} x_a C_n + \frac{y_{i_n} x_{i_n}}{x_{i_1}} D_n.$$

We see that the coefficients on A_n , C_n , and D_n are as in equation (11.1), with one less factor of $x_a = x_z$. This matches the relationship between perfect matchings and good matchings. The situation is similar for a band graph obtained from gluing b and w.

When a snake graph UG_n or band graph G is associated to an arc or closed curve γ on an orbifold \mathcal{O} with triangulation T, we define $X_{\gamma,T} := \frac{1}{\operatorname{cross}(T,\gamma)} \sum_P x(P)h(P)$ where P is the sum of weighted perfect matchings of UG_n or weighted good matchings of G, as in Definitions 1.2 and 1.3. These definitions also cover some special cases when it is not clear how to build a snake graph from the arc or curve.

11.1 Lift for generalized arcs

We give brief motivation for the crossing diagonals in generalized snake graphs from arcs which wind around orbifold points. If the order, p, of the orbifold point is greater then two, then when we lift a piece of such an arc to a p-fold cover, the lifted arc passes through a p-gon. If p > 3, then this is an untriangulated p-gon.

The standard snake graph construction relies on an arc passing through a triangulation. However, by using a loosened notion of T-paths, we can determine the appropriate expansion formula for such arcs which wind around orbifold points. Since the covers we consider are not triangulated but instead dissected into polygons, which is a setting not fully explored in T-path literature, we use this as a heuristic rather than a proof. Sections 12-14 will formally verify these formulas.

The concept of T-paths was defined originally by Schiffler and Thomas in [42] to give cluster expansion formulas in unpunctured surfaces and provide a proof of positivity for these cluster algebras as a corollary. Musiker and Gunawan expanded the T-path construction to oncepunctured disks in [23].

As always, let γ be an arc on a surface (S, M) with triangulation $T = \{\tau_1, \dots, \tau_n\}$, and let $d = e(\gamma, T) > 0$. Fix an arbitrary orientation to each arc $\tau \in T$ and to γ , and let τ^- be an

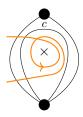
arc isotopic to τ with opposite orientation. Let $\tau_{i_1}, \ldots, \tau_{i_d}$ be the arcs crossed by γ , with order determined by γ 's orientation. Loosely, a (complete) T-path is a path $\alpha = (\alpha_1, \ldots, \alpha_{2d+1})$ such that

- 1) each α_i is equivalent to τ_j or τ_j^- for some $\tau_j \in T$,
- 2) for $1 \le i < n$, $t(\alpha_i) = s(\alpha_{i+1})$,
- 3) $s(\alpha_1) = s(\gamma)$ and $t(\alpha_{2d+1}) = t(\gamma)$,
- 4) (this requirement makes the T-path "complete") $\alpha_{2j} = \tau_{i_j}$ for $1 \leq j \leq d$.

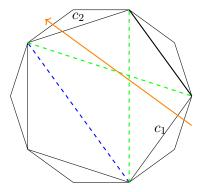
From each T path we obtain a monomial where variables associated to the arcs crossed on odd steps are in the numerator and variables from arcs crossed on even steps are in the denominator. Then, we sum the monomials from all T-paths from γ to obtain x_{γ} . Note that for a complete T-path, each denominator is equal to $\operatorname{cross}(T, \gamma)$.

Given an arc γ , the collection of T-paths from γ are in bijection with perfect matchings of $G_{T,\gamma}$. Moreover, we can draw each complete T-path on $G_{T,\gamma}$ by using the dashed diagonals in each tile as the steps along the arcs crossed by γ , that is, the even indexed steps. The set of edges used by the odd-indexed steps (those not on dashed edges) is a perfect matching of the graph.

As an example of the sort of arcs we are describing, consider γ as below, where the orbifold point is order 5.



One lift of this configuration is as below.



We consider possible sub-path $(\alpha_{2i}, \alpha_{2i+1}, \alpha_{2(i+1)})$ of a T-path from the lift of γ . As in the definition, α_{2i} will go along c_1 in some direction and $\alpha_{2(i+1)}$ will go along c_2 , as required by the definition. Then, α_{2i+1} will have to connect $t(\alpha_{2i})$ and $s(\alpha_{2(i+1)})$. If we lift the requirement that each α_j is an arc in the triangulation, we see that the four diagonals highlighted (one being a side of the polygon in this case) all connect end points of c_1 and c_2 .

Each of the polygons in the lifts is regular since all sides correspond to the same arc in the orbifold. Thus, we can use elementary geometry to write the lengths of these diagonals in terms of the length of the sides of the polygon.

Definition 11.5. A k-diagonal in a polygon is one which skips k-1 vertices. For instance, boundary edges in a p-gon are both 1-diagonals and (p-1)-diagonals.

The following lemma comes from work in [27].

Lemma 11.6. A k-diagonal in a regular p-gon with sides of length s has length $U_{k-1}(\lambda_p) \cdot s$, where $U_k(x)$ denotes the k-th normalized Chebyshev polynomial as in Definition 4.1.

The fact that we have four options for potential steps between c_1 and c_2 leads to the hexagonal tiles discussed in Section 4. Note that the configuration between the two dashed lines in these tiles looks similar to the lift of the generalized arc above. In Lemma 13.4, we will see these Chebyshev polynomials also arise from products of matrices in $SL_2(\mathbb{R})$.

12 M-path from an arc in a triangulated orbifold

In the previous section, we associated a product of 2×2 matrices to the universal snake graph. Now, following the construction of [32], we will also associate products of matrices to arbitrary arcs or curves on a triangulated orbifold; Theorem 13.12 will show a relationship between these two systems of matrices. This method will allow us to extend our snake graph formula to generalized arcs and closed curves.

Similar to the graph case, we break arcs or closed curves into a series of elementary steps and associate 2×2 matrices to each step. Arcs do not have a unique associated M-path, but in Section 13 we will both describe a convention for which M-path to use and show that the statistics we use do not depend on the path.

While the start and terminal point of an arc on an orbifold coincide with the set of marked points, elementary steps and the M-paths in general go between points which are near marked points but are not marked points themselves. To formalize this, draw a small circle, h_m , around each marked point m. These should be small enough that h_m does not intersect $h_{m'}$ for another distinct marked point m'. If τ is an arc incident to m, let $v_{m,\tau}$ be the intersection of τ and h_m . If τ is a standard arc, we define $v_{m,\tau}^+$ (respectively, $v_{m,\tau}^-$) to be a point on h_m that is counterclockwise (clockwise) of $v_{m,\tau}$. If τ is a pending arc, we define $v_{m,\tau}^{-,-}$, $v_{m,\tau}^{-,+}$, $v_{m,\tau}^{+,-}$, and $v_{m,\tau}^{+,+}$ to be, in counterclockwise order, four spots along h_m such that $v_{m,\tau}^{+,+}$ is clockwise of all of τ , and $v_{m,\tau}^{-,-}$ and $v_{m,\tau}^{-,-}$ are contained within τ , drawn as a loop, such that $v_{m,\tau}^{-,+}$ is counterclockwise from $v_{m,\tau}^{+,-}$.



Given an arc γ , with end points $s(\gamma)$ and $t(\gamma)$, any representative M-path will go between $v_{s(\gamma),\tau}^{\pm}$ or $v_{s(\gamma),\tau}^{\pm,\pm}$ and $v_{t(\gamma),\tau'}^{\pm}$ or $v_{t(\gamma),\tau'}^{\pm,\pm}$ where τ and τ' are arcs in the triangulation incident to $s(\gamma)$ and $t(\gamma)$ respectively.

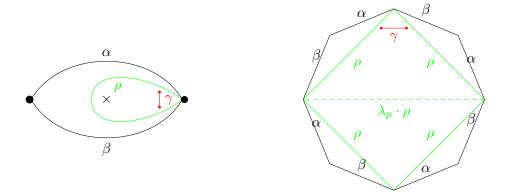
First, we recall the three types of elementary steps used in the surface case [32]:

- An elementary step of type 1 goes from $v_{m,\tau}^{\pm}$ to $v_{m,\tau'}^{\mp}$ where τ and τ' share an endpoint and border the same triangle in T. If σ is the third side of the triangle, then we associate the matrix $\left[\pm\frac{1}{x_{\sigma}} \begin{subarray}{c} 1\\ \pm x_{\tau} \begin{subarray}{c} 1\\ x_{\tau} \begin{subarray}{c} x_{\tau'} \end{subarray}\right]$. The sign of $\frac{x_{\sigma}}{x_{\tau} x_{\tau'}}$ is positive if we travel from $v_{m,\tau}^{+}$ to $v_{m,\tau'}^{-}$ and negative otherwise.
- An elementary step of type 2 goes from $v_{m,\tau}^{\pm}$ to $v_{m,\tau}^{\mp}$; that is, this step crosses the arc τ . We associate the matrix $\begin{bmatrix} 1 & 0 \\ 0 & y_{\tau} \end{bmatrix}$ if we go from $v_{m,\tau}^{-}$ to $v_{m,\tau}^{+}$ and $\begin{bmatrix} y_{\tau} & 0 \\ 0 & 1 \end{bmatrix}$ otherwise.

• An elementary step of type 3 follows an arc τ in the triangulation. That is, if τ connects marked points m and m', then this step goes from $v_{m,\tau}^{\pm}$ to $v_{m',\tau}^{\mp}$. We associate to this the matrix $\begin{bmatrix} 0 & \pm x_{\tau} \\ \frac{\pm 1}{x_{\tau}} & 0 \end{bmatrix}$. We use $+x_{\tau}$ and $\frac{-1}{x_{\tau}}$ if this step sees τ on the right and uses the opposite signs if it sees τ on the left.

As we are working in a triangulated orbifold, we show how to update these elementary steps to interactions with a pending arc. In particular, we show how to decompose a portion of an arc winding around an orbifold point into a sequence of elementary steps; combining this with the above elementary steps will allow us to decompose any arc in a triangulated orbifold.

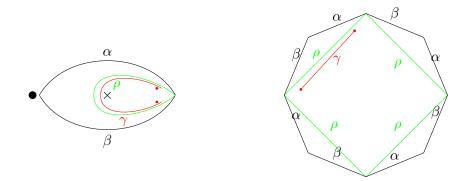
First, we can go from $v_{m,\rho}^{\pm,\mp}$ to $v_{m,\rho}^{\mp,\pm}$ where ρ is a pending arc. We also examine this local configuration in a cover.



In the cover, this resembles an elementary step of type 1 from [32]. Accordingly, we associate to this a matrix $\begin{bmatrix} 1 & 0 \\ \pm \frac{\lambda p \rho}{\rho^2} & 1 \end{bmatrix} = \begin{bmatrix} 1 & 0 \\ \pm \frac{\lambda p}{\rho} & 1 \end{bmatrix}$. As for an elementary step of type 1 in a surface, we use $\frac{\lambda_p}{\rho}$ if we travel clockwise (from $v_{m,\rho}^{\mp,\pm}$ to $v_{m,\rho}^{\pm,\mp}$) and use $\frac{-\lambda_p}{\rho}$ otherwise.

If γ does not have self-intersections, this is the only sort of step we will see. But if γ winds

If γ does not have self-intersections, this is the only sort of step we will see. But if γ winds $k \geq 1$ times around the orbifold point, we will also see an elementary step of type 3 along the pending arc, again between $v_{m,\rho}^{\pm,\mp}$ to $v_{m,\rho}^{\mp,\pm}$.



This configuration resembles an elementary step of type 3, and as a result, we associate the matrix $\begin{bmatrix} 0 & \pm \rho \\ \frac{\pm 1}{\rho} & 0 \end{bmatrix}$, with the same rule for determining the sign as before.

We can treat an elementary step of type 2 across a pending arc, that is, between $v_{m,\rho}^{\pm,\pm}$ and $v_{m,\rho}^{\pm,\mp}$, the same as for a pending arc.

Definition 12.1. If κ is an M-path whose sequence of elementary steps has associated matrices η_1, \ldots, η_n , then we define $M(\kappa) = \eta_n \cdots \eta_1$.

13 Standard M-path

We give an algorithm of assigning a M-path, κ_{γ} , to an arc or closed curve γ , which consists of a series of connected elementary steps. We say that this convention produces the "standard M-path" associated to γ . As an informal heuristic, we will pick an orientation of γ , then always travel along the right of γ .

First, we utilize the symmetry about an orbifold point to choose a convenient representative for γ . At each pending arc that γ crosses, we choose a representative that winds clockwise and less than p times around the incident orbifold point, with one exception. If γ crosses a pending arc which is based at a vertex to the left of γ , and if γ is isotopic to one which winds 0 times around this orbifold point, then we will use a representative of γ which winds p times around this orbifold point. The reason why we choose this will be made clear in the description of κ_{γ} .

As before, let γ be an arbitrary arc on an orbifold \mathcal{O} with triangulation $T = \{\tau_1, \dots, \tau_n\}$. Let $\tau_{i_1}, \dots, \tau_{i_d}$ be the arcs which γ crosses, with order determined by an orientation on γ .

Suppose the first triangle that γ cuts through has sides $\alpha, \beta, \tau_{i_1}$, in clockwise order, so that α and β share an endpoint at $s(\gamma)$. Then, κ_{γ} will start at $v_{s(\gamma),\alpha}^-$, and follow α with a step of type 3, followed by a step of type 1 from a to τ_{i_1} .

Similarly, suppose the last triangle that γ cuts through has sides w, z, τ_{i_d} in clockwise order, with w and z both touching $t(\gamma)$. Then, the last few steps of κ_{γ} will be a step of type 2 crossing τ_{i_d} , a step of type 1 from τ_{i_d} to z, and a step of type 3 along z. Then, κ_{γ} will end at $v_{t(\gamma),z}^+$.

We next explain the sequence of steps we use between τ_{i_j} and $\tau_{i_{j+1}}$ for $1 \leq j \leq n-1$, where these are both standard arcs. This sequence will involve crossing τ_{i_j} but not $\tau_{i_{j+1}}$. First, we use a step of type 2 to cross τ_{i_j} . Then, if τ_{i_j} and $\tau_{i_{j+1}}$ share a vertex to the right of γ , then we use a step of type 1. Call this sequence of a step of type 2 and a step of type 1 a compound step of type A. If τ_{i_j} and $\tau_{i_{j+1}}$ share a vertex to the left of γ , let σ_j be the third arc in this triangle. Then we use a step of type 1 between τ_{i_j} and σ_j , a step of type 3 along σ_j , and a step of type 1 between τ_{i_j} and σ_j . We call this sequence a compound step of type B. A "step" will be assumed to be elementary unless otherwise specified.

Now we explain the protocol when γ crosses a pending arc $\rho = \tau_{i_\ell}$. First, we assume that ρ is not the first or last arc that γ crosses, so $\tau_{i_{\ell-1}}$ and $\tau_{i_{\ell+2}}$ are not necessarily distinct arcs in the bigon or monogon surrounding ρ . We give rules for the transition from $\tau_{i_{\ell-1}}$ to $\tau_{\ell} = \rho$, for the winding inside ρ , and the transition from $\tau_{\ell+1}$ to $\tau_{\ell+2}$. These depend on whether ρ is based at a vertex to the right or left of γ , and whether $\tau_{i_{\ell-1}}$ and $\tau_{i_{\ell+2}}$ are distinct or not. These will not depend on whether $\tau_{i_{\ell-1}}$ and $\tau_{i_{\ell+2}}$ are standard or pending.

First, suppose that ρ is based at a marked point w to the right of γ , and that $\tau_{i_{\ell-1}}$ and $\tau_{i_{\ell+2}}$ are distinct. Then, between $\tau_{i_{\ell-1}}$ and ρ , we use a compound step of type A. Between the two crossings of ρ , we use an elementary step of type 2 to cross ρ . If γ winds $k \geq 0$ times around the orbifold point incident to ρ , we include a step of type 1 from $v_{w,\rho}^{-,+}$ to $v_{w,\rho}^{+,-}$ followed by k iterations of a step of type 3 along ρ and a step of type 1 from $v_{w,\rho}^{-,+}$ to $v_{w,\rho}^{+,-}$. Finally, we transition from $\rho = \tau_{i_{\ell+1}}$ to $\tau_{i_{\ell+1}}$ with a compound step of type A. See the top left of Fig. 6.

Otherwise, we have that $\tau_{i_{\ell-1}} = \tau_{i_{\ell+2}}$, so that γ crosses the same arc both before and after crossing ρ . Then, at the transition from $\rho = \tau_{i_{\ell+1}}$ to $\tau_{i_{\ell+1}}$, we instead use a compound step of type B. The earlier part of the sequence remains the same. See the top right of Fig. 6.

Now suppose that ρ is based to the left of γ , and first suppose that $\tau_{i_{\ell-1}}$ and $\tau_{i_{\ell+2}}$ are distinct. We can use a compound step of type B to transition from $\tau_{i_{\ell-1}}$ to ρ . From our choice of a representative of γ , we know that γ winds $k \geq 1$ times around the orbifold point incident to ρ . We can use the same algorithm for the sequence of steps within the pending arc ρ , but we will only include k-1 self-intersections. Then, we use another compound step of type B to transition from ρ to $\tau_{i_{\ell+2}}$. Note that while κ_{γ} only intersects itself k-1 times inside the pending

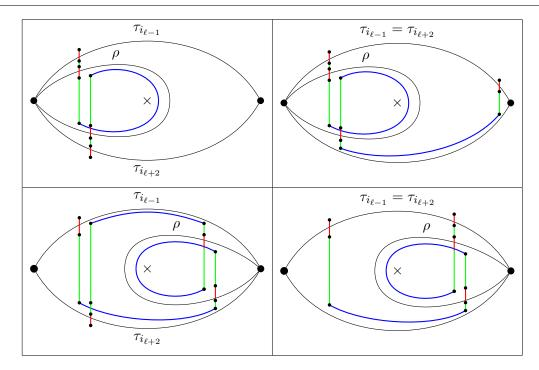


Figure 6. Sequences of elementary steps to use when γ crosses a pending arc twice consecutively. If you are viewing this in color, the green steps are type 1, red steps are type 2 and blue steps are type 3.

arc γ , it intersects itself one more time outside the pending arc. Thus, κ_{γ} remains homotopic to γ . See the bottom left of Fig. 6.

If $\tau_{i_{\ell-1}}$ and $\tau_{i_{\ell+2}}$ are not distinct, then we can include all k self-intersections in the pending arc ρ . In this case, we use a compound step of type A when transitioning from $\tau_{i_{\ell+1}}$ to $\tau_{i_{\ell+2}}$. See the bottom right of Fig. 6.

Example 13.1. As an example, here is the corresponding expansion of matrices for the piece of γ portrayed in the case $\tau_{i_{\ell-1}} \neq \tau_{i_{\ell+2}}$ and the pending arc $\rho = \tau_{i_{\ell}}$ is based to the right of γ , as in the top left of Fig. 6. For convenience, let $\alpha = \tau_{i_{\ell-1}}$ and $\beta = \tau_{i_{\ell+2}}$

$$\begin{bmatrix} \frac{1}{x_{\alpha}} & 0 \\ \frac{1}{x_{\beta}x_{\rho}} & 1 \end{bmatrix} \begin{bmatrix} 1 & 0 \\ 0 & y_{\beta} \end{bmatrix} \begin{bmatrix} \frac{1}{\lambda_{p}} & 1 \\ \frac{1}{x_{\rho}} & 1 \end{bmatrix} \begin{bmatrix} 0 & x_{\rho} \\ \frac{-1}{x_{\rho}} & 0 \end{bmatrix} \begin{bmatrix} \frac{1}{\lambda_{p}} & 1 \\ \frac{1}{x_{\rho}} & 1 \end{bmatrix} \begin{bmatrix} 1 & 0 \\ 0 & y_{\rho} \end{bmatrix} \begin{bmatrix} \frac{1}{x_{\beta}} & 0 \\ \frac{1}{x_{\alpha}x_{\rho}} & 1 \end{bmatrix} \begin{bmatrix} 1 & 0 \\ 0 & y_{\alpha} \end{bmatrix}$$

$$= \begin{bmatrix} \frac{1}{x_{\alpha}} & 0 \\ \frac{1}{x_{\alpha}x_{\rho}} & y_{\beta} \end{bmatrix} \begin{bmatrix} \frac{\lambda_{p}}{x_{\rho}} & y_{\rho}x_{\rho} \\ \frac{(\lambda_{p}^{2} - 1)}{x_{\rho}} & \lambda_{p}y_{\rho} \end{bmatrix} \begin{bmatrix} \frac{1}{x_{\beta}} & 0 \\ \frac{1}{x_{\alpha}x_{\rho}} & y_{\alpha} \end{bmatrix}.$$

In the second line, we multiply the matrices within each compound step. Notice that these matrices resemble those we assigned to pieces of the universal snake graph. We will eventually solidify this connection.

The cases we have yet to discuss are when the first or last arc that γ crosses is a pending arc. We again will vary our procedure based on whether the pending arc is based at a vertex to the right or to the left of γ or if it is based at $s(\gamma)$.

Let $P = s(\gamma)$ be the start of γ . Recall we choose a representative of γ which winds counterclockwise around any orbifold point it encounters. If the pending arc, ρ , is based at a vertex other than P, then we use a step of type 3 along α , the boundary edge to the right of γ , and a step of type 1 from α to ρ . The following steps will depend on how many times γ winds

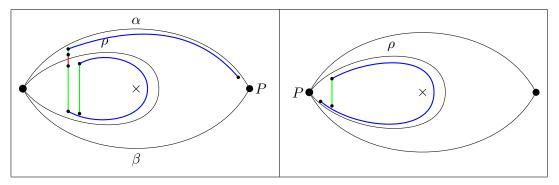


Figure 7. Sequences of elementary steps when a pending arc is the first arc which γ crosses. If you are viewing this in color, the green steps are type 1, red steps are type 2 and blue steps are type 3.

around this orbifold point and which arc γ crosses next. These use the same compound steps as in the earlier discussion. For example, on the left-hand side of Fig. 7 if γ crosses α after winding around the orbifold point, then after a compound step which winds around the orbifold point, as drawn, we will use a compound step of type B to transition from ρ to α .

Next, suppose $s(\gamma)$ is also the unique marked point incident to ρ and γ winds at least once around the orbifold point. Note that if γ does not wind at least once around the orbifold point, it is isotopic to an arc that does not cross the pending arc. See the right-hand side of Fig. 7. As in the case when ρ is not based at $s(\gamma)$, the following steps depends on which arc γ crosses next.

The cases where the last arc that γ crosses is a pending arc, ρ are very similar. If $t(\gamma)$ is distinct from the unique marked point incident to ρ , the final compound step will start with a step of type 2 to cross ρ , then a step of type 1 and a step of type 3. We can see this by traveling the opposite direction along the M-path on the left of Fig. 7.

If $t(\gamma)$ is the marked point incident to ρ , then our final compound step will be as in the case when ρ is incident to $s(\gamma)$, but again with the order reversed.

Finally, we consider the case when γ is a closed curve. Pick a triangle, Δ , such that γ consecutively crosses two of its arcs. Label these arcs τ_{i_1} and τ_{i_n} such that τ_{i_1} immediately follows τ_{i_n} in a clockwise order. Let q be the endpoint of τ_{i_1} which is not also an endpoint of τ_{i_n} . Then, the standard M-path, κ_{γ} , will start and stop at $v_{q,\tau_{i_1}}^-$. The M-path can start with a compound step of type A or B, depending on whether τ_{i_1} and τ_{i_2} share a vertex to the right or left of the chosen orientation of γ . Then, since by construction τ_{i_n} and τ_{i_1} share an endpoint to the left of γ , κ_{γ} will end with a compound step of type B.

13.1 Upper right entry does not depend on choice of M-path

Lemma 4.8 in [32] shows that the upper right (trace) of matrices from M-paths associated to arcs (closed curves) on a surface does not depend on our choice of M-path. For instance, if γ is a closed curve, the trace of $M(\kappa)$ for an M-path κ from γ does not depend on $\kappa's$ start and end point since trace is invariant under cyclic permutations.

Lemma 13.2 ([32, Lemma 4.8]). Let γ_1 and γ_2 be a generalized arc and closed curve with no contractible kinks, respectively, on a triangulated surface (S, M). Then, given κ_1 and κ_2 , two M-paths associated to γ_1 , we have $|\operatorname{ur}(M(\kappa_1))| = |\operatorname{ur}(M(\kappa_2))|$. If κ'_1 and κ'_2 are two M-paths associated to γ_2 , we have $|\operatorname{tr}(M(\kappa_1))| = |\operatorname{tr}(M(\kappa_2))|$.

Since we are in an orbifold, there are more ways to adjust an M-path associated to an arc γ ; in particular, if an M-path winds k times around an orbifold point of order p, we can adjust it

to wind k + mp times for any integer m. We show in Lemma 13.3 that these adjustments still do not affect the statistics of the matrices which we care about.

Lemma 13.3. Let κ_1 and κ_2 be two M-paths which are identical except at one orbifold point of order p, such that at this orbifold point κ_1 winds k times and κ_2 winds k + mp times where $m \in \mathbb{Z}$. Then, up to universal sign, $M(\kappa_1) = M(\kappa_2)$. In particular, $|\operatorname{ur}(M(\kappa_1))| = |\operatorname{ur}(M(\kappa_2))|$ and $|\operatorname{tr}(M(\kappa_1))| = |\operatorname{tr}(M(\kappa_2))|$.

To prove this, we will prove a lemma about products of the elementary matrices which correspond to an M-path winding around an orbifold point of order p. It turns out products of these matrices have Chebyshev polynomials, evaluated at λ_p , as coefficients.

Lemma 13.4. Let $k \geq 0$, and let $U_k(x)$ be the k-th normalized Chebyshev polynomial of the second kind. Then,

$$\left(\begin{bmatrix} 1 & 0 \\ \frac{\lambda_p}{x_\rho} & 1 \end{bmatrix} \begin{bmatrix} 0 & x_\rho \\ \frac{-1}{x_\rho} & 0 \end{bmatrix}\right)^k = \begin{bmatrix} -U_{k-2}(\lambda_p) & U_{k-1}(\lambda_p) \cdot x_\rho \\ -U_{k-1}(\lambda_p) & U_k(\lambda_p) \end{bmatrix} \tag{13.1}$$

and

$$\left(\begin{bmatrix} 0 & -x_{\rho} \\ \frac{1}{x_{\rho}} & 0 \end{bmatrix} \begin{bmatrix} 1 & 0 \\ \frac{-\lambda_{p}}{x_{\rho}} & 1 \end{bmatrix} \right)^{k} = \begin{bmatrix} U_{k}(\lambda_{p}) & -U_{k-1}(\lambda_{p}) \cdot x_{\rho} \\ \frac{U_{k-1}(\lambda_{p})}{x_{\rho}} & -U_{k-2}(\lambda_{p}) \end{bmatrix}.$$
(13.2)

Proof. Recall our convention that $U_{-1}(x) = 0$, $U_0(x) = 1$, and the normalized recurrence for $\ell > 0$: $U_{\ell}(x) = xU_{\ell-1}(x) - U_{\ell-2}(x)$. This proof follows by induction and the recurrence for Chebyshev polynomials.

Remark 13.5. Equation 13.2 can also be thought about as making sense of what matrix should be assigned to a generalized arc which winds k times clockwise around an orbifold point.

Remark 13.6. Compare the matrices in Lemma 13.4 with the statement of Proposition 11.3 and the labels we include in hexagonal tiles from an arc with nontrivial winding about an orbifold point. In particular, note that if we consider a hexagonal tile as UG_2 , then there is exactly one perfect matching in each A_n , B_n , C_n , and D_n , and each matching uses exactly one edge with label $U_{\ell}(\lambda_p)x_{\rho}$ for some ℓ and for the pending arc ρ .

Now, we can prove Lemma 13.3.

Proof. If m=0, this lemma is trivial. If m>0, then the expansion of $M(\kappa_2)$ into elementary matrices will have a term $\left(\begin{bmatrix} \frac{1}{\lambda_p} & 0 \\ \frac{1}{\rho} & 1 \end{bmatrix} \begin{bmatrix} 0 & \rho \\ \frac{-1}{\rho} & 0 \end{bmatrix}\right)^{mp} = \left(\begin{bmatrix} -U_{p-2}(\lambda_p) & U_{p-1}(\lambda_p) \cdot \rho \\ -U_{p-1}(\lambda_p) & U_p(\lambda_p) \end{bmatrix}\right)^m$. Recall that $U_{p-2}(\lambda_p) = 1$, $U_{p-1}(\lambda_p) = 0$, and $U_p(\lambda_p) = -1$. Thus, this extra factor in the expansion of $M(\kappa_2)$ is simply $\pm \mathrm{Id}$, where the sign depends on the parity of m. Thus, $|\mathrm{ur}(M(\kappa_1))| = |\mathrm{ur}(M(\kappa_1))|$. The case where m<0 is similar.

From Lemmas 13.2 and 13.3, we see that we can always use the standard M-path, κ_{γ} for any generalized arc or closed curve γ and not affect the upper right or trace, respectively, of the associated matrix.

We have that the upper right (trace) of the matrix from an M-path for most arcs (closed curves) is a well-defined statistic. However, if γ is a closed curve, there are some cases where γ does not cross any arcs on T and so the M-path may be ambiguous. Musiker and Williams deal with curves which are contractible or enclose a single puncture [32]. In an orbifold, we can also have a curve which encloses a single orbifold point.

We turn to the normalized Chebyshev polynomials of the first kind which Musiker, Schiffler, and Williams use to describe arcs such as we are describing.

Definition 13.7 ([31, Definition 2.33 and Proposition 2.34]). Let $T_{\ell}(x)$ denote the ℓ -th normalized Chebyshev polynomial of the first kind, for $\ell \geq -1$. These are given by initial polynomials $T_0(x) = 2$, $T_1(x) = x$, and the recurrence,

$$T_{\ell}(x) = xT_{\ell-1}(x) - T_{\ell-2}(x).$$

While the definition in [31] keeps track of an extra variable Y, for now we set Y = 1. See Section 15 for a related discussion of y-variables.

We give the following as a corollary of Proposition 4.2 of [31].

Proposition 13.8. Let γ be isotopic to a closed loop encompassing a single orbifold point with $k \geq 0$ self intersections. Then, $x_{\gamma} = T_{k+1}(\lambda_p)$.

This proposition largely follows from the following relationship amongst the normalized Chebyshev polynomials discussed here.

Lemma 13.9. Let $U_{\ell}(x)$ and $T_{\ell}(x)$ be normalized Chebyshev polynomials of the second and first kind, respectively, as in Definitions 4.1 and 13.7. Then, for $\ell \geq 1$,

$$T_{\ell}(x) = U_{\ell}(x) - U_{\ell-2}(x).$$

Lemma 13.9 can be proved using induction and the recurrence relations for each type of Chebyshev polynomials.

Proof of Proposition 13.8. If γ intersects itself $k \geq 0$ times, we can build an M-path for γ , call it κ , which is a sequence of k+1 steps of types 1 and 3. From Lemmas 13.4 and 13.9, we immediately see that $\operatorname{tr} M(\kappa) = U_{k+1}(\lambda_p) - U_{k-1}(\lambda_p) = T_{k+1}(\lambda_p)$. We see this follows naturally from Proposition 4.2 of [31] since if ξ is an essential loop around this single orbifold point and κ is an M-path from ξ , then we have $\operatorname{tr}(M(\kappa)) = \lambda_p$.

Now, we are prepared to state a complete definition.

Definition 13.10. Let γ be a generalized arc and γ' be a closed curve on an unpunctured orbifold \mathcal{O} with triangulation T. Then, $\chi_{\gamma,T} = |ur(M(\kappa_{\gamma}))|$.

If γ' is contractible, set $\chi_{\gamma',T} = -2$. If γ' is isotopic to a closed loop encompassing a single orbifold point of order p, with $k \geq 0$ self-intersections, let $\chi_{\gamma',T} = T_{k+1}(\lambda_p)$. Otherwise, let $\chi_{\gamma',T} = |\operatorname{tr}(M(\kappa_{\gamma'}))|$.

In Theorem 13.12 we will compare $\chi_{\gamma,T}$ with $X_{\gamma,T}$. Recall we found $X_{\gamma,T}$ by building a snake graph from γ .

Remark 13.11. Musiker and Williams show in [32, Section 4] that their matrices, after specializations, generalize work of Fock and Goncharov in [13] which also associated matrix products to paths in triangulated surfaces as a way to construct coordinates on the corresponding Teichmuller space.

In their paper defining generalized cluster algebras, Chekhov and Shapiro update the matrix products which compute X-coordinates (in the sense of Fock–Goncharov) to include orbifolds [8]. They accomplish this by assigning the matrix $F_p = \begin{pmatrix} 0 & 1 \\ -1 & -\lambda_p \end{pmatrix}$ to the piece of a path going around an orbifold point. If an arc winds k times around an orbifold point, they include $(-I_2)^{k-1}F_p^k$ where I_2 is a 2×2 identity matrix.

Notice that when k = 1 and when we specialize $x_{\rho} = 1$ in the matrix in equation (13.1), we get a matrix similar to F_p . Thus, we can interpret this matrix as recording a composition of steps of types 1 and 3. (Musiker–Williams also have matrices which differ by a sign along the diagonal from Fock–Goncharov, which does not affect the desired matrix statistics.) This is akin to

the quasi-elementary steps which Musiker–Williams associate to matrices from Fock–Goncharov which correspond to a path turning left or right inside a triangle. Thus, we can interpret these new matrices from Chekhov–Shapiro as a way to record turning "inside" a pending arc (when pending arcs as visualized as loops around orbifold points, as shown in Section 3.2).

13.2 Connecting arcs and snake graphs

So far, given an arc or closed curve γ on an orbifold \mathcal{O} with corresponding generalized cluster algebra \mathcal{A} , we have provided two elements of \mathcal{A} from γ : $X_{\gamma,T}$ and $\chi_{\gamma,T}$. We now show these are always the same element of \mathcal{A}

Theorem 13.12. Let \mathcal{O} be an unpunctured orbifold with triangulation T, and let γ be any arc or closed curve on \mathcal{O} . Let $e(\gamma, T) = d \geq 1$ and $G_{T,\gamma}$ be the snake graph (or band graph) constructed from γ . Then,

$$\chi_{\gamma,T} = X_{\gamma,T} = \frac{1}{\operatorname{cross}(T,\gamma)} \sum_{P} x(P)h(P), \tag{13.3}$$

where the summation ranges over all perfect matchings P of $G_{T,\gamma}$.

Proof. First, we briefly discuss the case where d=0 for use in later portions of the proof. If d=0, then $\gamma \in T$. In this case, the standard M-path is a step of type 3 along γ and its associated matrix is simply $\begin{bmatrix} 0 & \pm x_{\gamma} \\ \frac{\pm 1}{x_{\gamma}} & 0 \end{bmatrix}$. The snake graph $G_{T,\gamma}$ consists of two vertices connected by a single edge with label γ . Such a graph has exactly one perfect matching.

Now, we are prepared to consider d > 0. First, we consider the case when γ is an arc. Recall Theorem 11.4,

$$\frac{1}{\operatorname{cross}(T,\gamma)} \sum_{P} x(P) h(P) = \operatorname{ur}\left(\begin{bmatrix} \frac{x_w}{x_{i_d}} & x_z y_{i_d} \\ \frac{-1}{x_z} & 0 \end{bmatrix} M_d \begin{bmatrix} 0 & x_a \\ \frac{-1}{x_a} & \frac{x_b}{x_{i_1}} \end{bmatrix}\right).$$

Moreover, recall that $M_d = m_{d-1} \cdots m_1$ where for $j \geq 1$

$$m_{2j} = \begin{bmatrix} \frac{r_{2j}}{i_{2j}} & y_{2j}a_{2j} \\ \frac{b_{2j}}{i_{2j}i_{2j+1}} & y_{2j}\frac{\ell_{2j}}{i_{2j+1}} \end{bmatrix}, \qquad m_{2j-1} = \begin{bmatrix} \frac{\ell_{2j-1}}{i_{2j-1}} & y_{2j-1}b_{2j-1} \\ \frac{a_{2j-1}}{i_{2j-1}i_{2j}} & y_{2j-1}\frac{r_{2j-1}}{i_{2j}} \end{bmatrix}.$$

These elements of the matrices m_i are labels of the edges of the universal snake graph UG_d . When our graph comes from an arc on a triangulated orbifold, the labels of the edges of the graph correspond to arcs in the orbifold. Here, the first triangle that γ passes through has sides a, b, and τ_{i_1} in clockwise order, and τ_{i_1} is the arc which γ crosses. Similarly, the last triangle that γ crosses through has sides w, z, and τ_{i_d} in clockwise order, and τ_{i_d} is the last arc which γ crosses.

We gave an algorithm for determining κ_{γ} , the standard M-path of γ , in terms of a sequence of compound steps. If γ crosses d arcs in T, we use d-1 compound steps, as well as initial and final sequence of elementary steps. Each compound step has an associated matrix.

In most cases, the product of matrices associated to the elementary steps before the first crossing in the standard M-path is $\begin{bmatrix} 0 & x_a \\ \frac{-1}{x_a} & \frac{x_b}{x_{i_1}} \end{bmatrix}$. When γ first crosses a pending arc, ρ , and $s(\gamma)$ is also the unique marked point incident to ρ , this matrix is of the form $\begin{bmatrix} * & x_a \\ * & \frac{x_b}{x_{i_1}} \end{bmatrix}$. However, the terms in the first column will not affect the upper right entry of the product of matrices. This

is similar for the product of matrices associated to the elementary steps at and after the last crossing in κ_{γ} .

Next, we compare the matrices m_i in the description of M_d with the matrices from each compound step of κ_{γ} . In our rules for κ_{γ} , if γ crosses two consecutive standard arcs, τ_{i_j} and $\tau_{i_{j+1}}$, which share a vertex to the right of γ , then we use a compound step of type A. Multiplying the elementary matrices these correspond to gives the matrix $\begin{bmatrix} \frac{1}{x_{c_j}} & 0 \\ \frac{1}{x_{i_j} x_{i_{j+1}}} & y_{i_j} \end{bmatrix}$ where c_j is the third edge in the triangle formed by τ_{i_j} and $\tau_{i_{j+1}}$. If γ crosses a standard arc τ_{i_j} and then a pending arc $\tau_{i_{j+1}}$ and $\tau_{i_{j+1}}$ is based to the right of γ , then we have the same form of matrix.

From our construction of snake graphs, if τ_{i_j} and $\tau_{i_{j+1}}$ share a vertex to the right of γ , and i_j is odd, then we use a north-pointing parallelogram, so $b_j = 0$. In this case, $r_j = i_{j+1}$ and $\ell_j = i_j$. If i_j is even, then we use an east-pointing parallelogram, so $a_j = 0$, $r_j = i_j$ and $\ell_j = i_{j+1}$. These specializations apply even if $\tau_{i_{j+1}}$ is a pending arc. In either case, the matrix from the j-th compound step in κ_{γ} matches the matrix we use for the j-th parallelogram in $G_{T,\gamma}$.

If τ_{i_j} and $\tau_{i_{j+1}}$ share a vertex to the left of γ , or if $\tau_{i_{j+1}}$ is a pending arc based to the left of γ , then we use a compound step of type B to transition between these. Multiplying the matrices

in this compound step gives
$$\begin{bmatrix} \frac{x_{ij+1}}{x_{ij}} & y_{ij}x_{cj} \\ 0 & \frac{y_{ij}x_{ij}}{x_{ij+1}} \end{bmatrix}$$
. When constructing $G_{T,\gamma}$, if i_j is odd, we use an east-pointing parallelogram and if i_j is even, we use a north-pointing parallelogram. When we

east-pointing parallelogram and if i_j is even, we use a north-pointing parallelogram. When we use the relevant specializations, we see again that in either case the matrix m_j matches the matrix in the expansion of $M(\kappa)$ from this compound step.

Next, consider when $\tau_{i_j} = \tau_{i_{j+1}}$; this implies τ_{i_j} is a pending arc. Suppose that γ winds $k \geq 0$ times around the orbifold point enclosed by τ_{i_j} . Then, the product matrices from the series of elementary steps from the standard M-path are

$$\left(\begin{bmatrix} 1 & 0 \\ \frac{\lambda_p}{\rho} & 1 \end{bmatrix} \begin{bmatrix} 0 & \rho \\ \frac{-1}{\rho} & 0 \end{bmatrix} \right)^k \begin{bmatrix} 1 & 0 \\ \frac{\lambda_p}{\rho} & 1 \end{bmatrix} \begin{bmatrix} 1 & 0 \\ 0 & y_{i_j} \end{bmatrix}.$$

By Lemma 13.4 and the recurrence relation for Chebyshev polynomials, we have

$$\begin{bmatrix} -U_{k-2}(\lambda_p) & U_{k-1}(\lambda_p) \cdot x_\rho \\ -U_{k-1}(\lambda_p) & U_k(\lambda_p) \end{bmatrix} \begin{bmatrix} 1 & 0 \\ \frac{\lambda_p}{x_\rho} & 1 \end{bmatrix} \begin{bmatrix} 1 & 0 \\ 0 & y_{i_j} \end{bmatrix} = \begin{bmatrix} U_k(\lambda_p) & U_{k-1}(\lambda_p) \cdot y_{i_j} x_\rho \\ U_{k+1}(\lambda_p) & U_k(\lambda_p) \cdot y_{i_j} \end{bmatrix}.$$

If k = 0, then $U_{-1}(\lambda_p) = 0$, and this resembles the case when τ_{i_j} and $\tau_{i_{j+1}}$ are standard arcs which share a vertex to the right of γ . If k = p - 2, then $U_{(p-2)+1}(\lambda_p) = 0$, and this resembles the case where two consecutive standard arcs share a vertex to the left of γ . If 0 < k < p - 2, then all four entries of this matrix are nonzero.

In our construction of $G_{T,\gamma}$, when an arc winds k>0 times around an orbifold point, we associate a hexagonal tile. In the language of the universal snake graph, we construct this with a parallelogram where both diagonals are included. Moreover, we have $i_j=i_{j+1}=x_\rho$, and $r_j=\ell_j=U_k(\lambda_p)x_\rho$. Then, either $a_j=U_{k-1}(\lambda_p)x_\rho$ and $b_j=U_{k+1}(\lambda_p)x_\rho$ or vice versa.

When τ_{i_j} is a pending arc and $\tau_{i_{j+1}}$ is not a pending arc, we have to consider both whether τ_{i_j} is to the left or right of γ and whether $\tau_{i_{j-2}}$ is distinct from $\tau_{i_{j+1}}$. We saw these four cases in the description of κ_{γ} . If $\tau_{i_{j+1}}$ and $\tau_{i_{j-2}}$ are distinct arcs, then we use the same compound step between $\tau_{i_{j-2}}$ and $\tau_{i_{j-1}}$ as we do between τ_{i_j} and $\tau_{i_{j+1}}$. For example, if $\tau_{i_{j+1}}$ and $\tau_{i_{j-2}}$ are distinct arcs and τ_{i_j} , the pending arc, is based to the right of γ , then between τ_{i_j} and $\tau_{i_{j+1}}$ we use a compound step of type A, just as we use between $\tau_{i_{j-2}}$ and $\tau_{i_{j-1}}$. When constructing $G_{T,\gamma}$ in this case, at indices j-2 and j we either have both parallelograms facing north or both facing east. Thus, in the standard labeling of the universal snake graph, either both $a_{j-2} = a_j = 0$ or

 $b_{j-2} = b_j = 0$. Conversely, if $\tau_{i_{j-2}} = \tau_{i_{j+1}}$, in κ_{γ} we use opposite compound steps between $\tau_{i_{j-2}}$ and $\tau_{i_{j-1}}$ and between τ_{i_j} and $\tau_{i_{j+1}}$. In the construction of $G_{T,\gamma}$, we use opposite parallelograms at indices j-2 and j. By specializing the entries of the matrices m_i from the parallelograms at each case, we will see that the matrices from the graph and M-path agree again.

Putting all these cases together demonstrates that the matrices from the compound step decomposition of κ_{γ} largely match the matrices used in Theorem 11.3 to encode weighted perfect matchings of $G_{\gamma,T}$. The initial and final matrices will not necessarily completely match. However, we can conclude the following

$$|\operatorname{ur}(M(\kappa_{\gamma}))| = \left| \operatorname{ur} \left(\begin{bmatrix} \frac{x_w}{x_{i_d}} & x_z y_{i_d} \\ \frac{-1}{x_z} & 0 \end{bmatrix} M_d \begin{bmatrix} 0 & x_a \\ \frac{-1}{x_a} & \frac{x_b}{x_{i_1}} \end{bmatrix} \right) \right| = \frac{1}{\operatorname{cross}(T, \gamma)} \sum_{P} x(P) h(P).$$

Now, let γ be a closed curve, and let $q = v_{\tau_{i_1},m}^{\pm}$ be a point chosen on γ for κ_{γ} to start and end. Then, τ_{i_1} and τ_{i_d} form two sides of the triangle which q lives in; call the third side of this triangle a. We see that we can start with a compound step of type A or B since we start adjacent to the first arc which γ crosses. However, when we cross τ_{i_d} , we will need to include a compound step of type B to return to q, since τ_{i_1} follows τ_{i_d} immediately clockwise. This compound step

step of type
$$B$$
 to return to q , since τ_{i_1} follows τ_{i_d} immediately clockwise. This compound step has matrix $\begin{bmatrix} \frac{x_{i_1}}{x_{i_d}} & 0 \\ \frac{x_a}{x_{idn}x_{i_1}} & \frac{y_{i_d}x_{i_1}}{x_{i_d}} \end{bmatrix}$. Thus, $M(\kappa_{\gamma}) = \operatorname{tr}\left(\begin{bmatrix} \frac{x_{i_1}}{x_{i_d}} & 0 \\ \frac{x_a}{x_{i_d}x_{i_1}} & \frac{y_{i_d}x_{i_1}}{x_{i_d}} \end{bmatrix} M_d\right)$. By Theorem 11.4, this is equivalent to the weighted sum of perfect matchings of the band graph $G_{T,\gamma}$.

Corollary 13.13. Let γ be an arc or closed curve on \mathcal{O} with no contractible kinks which winds at most p-1 times around any particular orbifold point of order p. Then the coefficients of the Laurent expansion for x_{γ} obtained from the cluster expansion formula in Theorem 13.12 are non-negative.

Proof. By Lemmas 4.2 and 11.6, $U_k(\lambda_p) \geq 0$ if $0 < k \leq p-1$. Therefore, for such γ , x_{γ} is given by a sum of weighted perfect matchings of a graph with positive edge weights and the coefficients are manifestly non-negative.

14 Skein relations with y-variables

The following definition will be useful for a condensed discussion of the skein relations in [32].

Definition 14.1. A multicurve, C, on \mathcal{O} is a finite multi-set of arcs and closed curves on \mathcal{O} . If these arcs and curves are $\gamma_1, \ldots, \gamma_n$, then we define the monomial $\chi_{C,T}$ to be the product $\chi_{\gamma_1,T} \cdots \chi_{\gamma_n,T}$.

Musiker and Williams [32] prove in Propositions 6.4, 6.5, and 6.6 that, in the surface case, the quantities $\chi_{\gamma,T}$ respect the skein relation. Let C be the multicurve which consists of either γ_1 and γ_2 , two generalized arcs or closed curves which intersect, or γ , an arc or closed curve with points of self-intersection. At one point of intersection between γ_1 and γ_2 , or one point of self-intersection on γ , we can use *smoothing*. This will create two new multicurves, call them C_1 and C_2 ; amongst the arcs in C_1 and C_2 , there is at least one less intersection than amongst the arcs in C. See [32] for more details about the process of smoothing and the proofs of these propositions.

Theorem 14.2 ([32, Propositions 6.4, 6.5, and 6.6]). Let A be the cluster algebra associated to surface (S, M) with initial triangulation T. Given C, a multicurve consisting of two intersecting

arcs/curves or one arc with self-intersection, and C_1 , C_2 the multicurves resulting in smoothing one point of intersection in C, in A we have

$$\chi_{C,T} = \pm Y_1 \chi_{C_1,T} \pm Y_2 \chi_{C_2,T}.$$

Here, Y_1 and Y_2 are monomials in the y-variables and can be computed by analyzing the intersections of the arcs/curves in C, C_1 , and C_2 with the elementary laminations from the initial triangulation T.

We can use the same skein relations from [32] when we have pending arcs or, more generally, arcs which wind around orbifold points, by treating them as any arc on a surface.

Proposition 14.3. Theorem 14.2 holds on an unpunctured orbifold \mathcal{O} .

Proof. The proofs of these propositions from Musiker Williams work just as well on an orbifold. The smoothing of C in either case is the same, and we have shown a way to encode the expansion of the cluster algebra element associated to an arc or closed curve by a product of a sequence of matrices. Thus, we can use the same matrix equalities [32, Lemma 6.11] which are the fundamental tool in their proofs. Since we do not consider punctures in our surface, we do not need to use their machinery of the loosened M-path.

These skein relations show that our choice of cluster algebra element $\chi_{\gamma,T}$ associated to a generalized arc or closed curve γ is the right choice. In particular, we can decompose γ into a sum of products of ordinary arcs. By Theorem 4.4, we already know the correct cluster algebra elements to associate to the ordinary arcs. Proposition 14.3 shows that the associated cluster algebra elements satisfy the same decomposition. Since $\chi_{\gamma,T} = X_{\gamma,T}$, we can conclude our expansion formula provides the right choice of cluster algebra element for arbitrary arcs and closed curves.

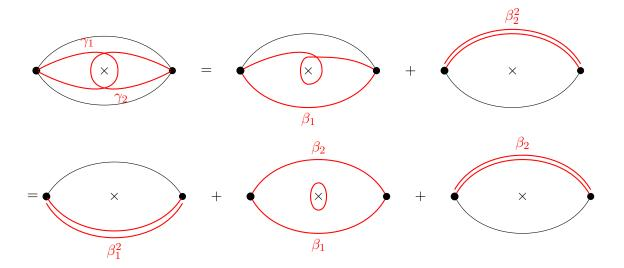
Standard skein relations resemble the binomial exchange relation in an ordinary cluster algebra. When two pending arcs intersect, we can use the standard skein relation twice to recover a three-term relation which models the generalized exchanges in the generalized cluster algebras we consider.

Proposition 14.4. Let γ_1 , γ_2 be two distinct pending arcs to the same orbifold point in an unpunctured orbifold \mathcal{O} with triangulation T. Choose an orientation for γ_1 , and let $q_1, \ldots, q_{2\ell}$ be the intersections of γ_1 and γ_2 , with order determined by the orientation of γ_1 . Orient γ_2 so that it visits q_ℓ before $q_{\ell+1}$. Let $\beta_1 = (\gamma_1, \gamma_2^- | s(\gamma_1), q_\ell, s(\gamma_2))$ and let $\beta_2 = (\gamma_1^-, \gamma_2 | t(\gamma_1), q_{\ell+1}, t(\gamma_2))$. Then,

$$\chi_{\gamma_1,T}\chi_{\gamma_2,T} = Y_0\chi_{\beta_1,T}^2 + Y_1\lambda_p\chi_{\beta_1,T}\chi_{\beta_2,T} + Y_2\chi_{\beta_2,T}^2.$$

Proof. Note that β_1 and β_2 form a bigon around the orbifold point incident to γ_1 and γ_2 such that these are the two pending arcs inside the bigon.

First, we use Proposition 6.4 of [32] to smooth γ_1 and γ_2 at q_ℓ . In the vocabulary of Theorem 14.2, if $C = \{\gamma_1, \gamma_2\}$, then $C_1 = \{\beta_1, \alpha\}$ and $C_2 = \{\beta_2, \beta_2\}$ where $\alpha = (\gamma_1^-, \gamma_2 | t(\gamma_1), q_\ell, t(\gamma_2))$. Note that α has one self-intersection. We can then use Proposition 6.6 of [32] to smooth α . If $\bar{C} = \{\alpha\}$, then after smoothing we get the two multicurves $\bar{C}_1 = \{\xi, \beta_2\}$ and $\bar{C}_2 = \{\beta_1\}$ where ξ is an essential loop around the orbifold point incident to γ_1 and γ_2 . Then, we can decompose C_1 to $C_{1,1} = \{\xi, \beta_1, \beta_2\}$ and $C_{1,2} = \{\beta_1, \beta_1\}$.



There are no crossings amongst the arcs in $C_{1,1}$, $C_{1,2}$, and C_2 , and we have that $x_C = x_{C_{1,1}} + x_{C_{1,2}} + x_{C_2}$. By Proposition 13.8, $x_{\xi} = \lambda_p$ where p is the order of this orbifold point. This brings us to the desired equality

$$\chi_{\gamma_1, T} \chi_{\gamma_2, T} = \widetilde{Y} \chi_{\beta_1, T} \chi_{\alpha, T} + Y_2 \chi_{\beta_2, T}^2 = Y_0 \chi_{\beta_1, T}^2 + Y_1 \chi_{\beta_1, T} \chi_{\beta_2, T} + Y_2 \chi_{\beta_2, T}^2.$$

15 Relationship to punctures

Throughout the paper, we restricted our discussion to unpunctured orbifolds. Recall that a puncture is a marked point which appears in the interior of a surface or orbifold. The original snake graph construction in [30] does handle surfaces with punctures. In this section, we give some interesting examples which illustrate how some results from [30] and [32] concerning punctures can be recovered by treating the puncture as an orbifold point with infinite order.

As motivation, recall that an arc which winds k times around an orbifold point of order p is isotopic to an arc winding $k \pm np$ times for any integer n – even if this means that the winding arc switches directions. This type of isotopy does not exist for arcs winding around punctures; thus, in some sense we could consider the puncture to have infinite order. Moreover, note that $\lim_{p \to \infty} \lambda_p = \lim_{p \to \infty} 2\cos(\pi/p) = 2$. Thus, a loop which is contractible to an orbifold point of infinite order has the same weight as a loop contractible to a puncture.

We will specifically consider the case of a puncture inside a self-folded triangle, as this most closely resembles a pending arc, and compare the x-variables and y-variables in these situations. We note that by specializing $\lambda_{\infty} = 1 + y_r$, we can nearly recover the F-polynomials from these cluster algebra elements.

Previously, we discussed normalized Chebyshev polynomials of the second kind. Now, we introduce another formal variable to these Chebyshev polynomials.

Definition 15.1. Let $\{U_k^Y(x)\}_k$ be a family of polynomials indexed by $k=-1,0,1,\ldots$ such that $U_{-1}^Y(x)=0,\ U_0^Y(x)=1,$ and for $k\geq 1,$

$$U_k^Y(x) = x \cdot U_{k-1}^Y(x) - Y \cdot U_{k-1}^Y(x).$$

For example, $U_1^Y(x) = x$, $U_2^Y(x) = x^2 - Y$, and $U_3^Y(x) = x^3 - 2Yx$.

We then record some results about our normalized Chebyshev polynomials, with and without coefficients, for later use.

Lemma 15.2. Let U_k and U_k^Y be as in Definitions 4.1 and 15.1. Then for $k \geq 1$,

- 1) $U_k(2) = k + 1$,
- 2) $U_k^Y(1+Y) = 1 + Y + \dots + Y^k$.

Proof. The first statement follows from the second by setting Y = 1, so we need only prove the second statement. We do so by induction. The statement clearly holds for $U_1^Y(x)$, and by definition $U_2^Y(1+Y) = (1+Y)^2 - Y = 1+Y+Y^2$. Then, for $k \geq 3$,

$$\begin{aligned} U_k^Y(1+Y) &= (1+Y) \cdot U_{k-1}^Y(1+Y) - Y \cdot U_{k-2}^Y(1+Y) \\ &= (1+Y) \left(1 + Y + \dots + Y^{k-1} \right) - Y \left(1 + Y + \dots + Y^{k-2} \right) = 1 + Y + \dots + Y^k \end{aligned}$$

as desired.

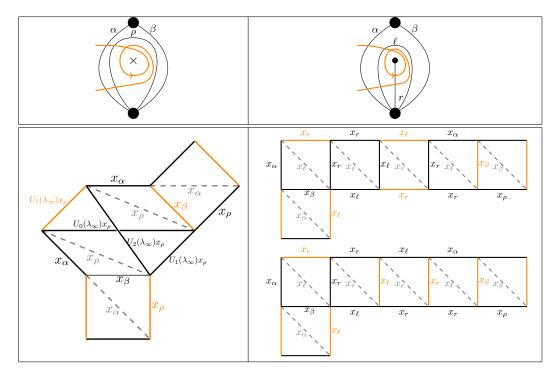


Figure 8. A comparison of the local snake graphs for arcs crossing pending arcs and self-folded triangles. The highlighted perfect matching of the generalized snake graph corresponds to the two highlighted perfect matchings in ordinary snake graph for the punctured surface case.

In Fig. 8, we compare the generalized snake graph from an arc that crosses a pending arc twice and has a single self-intersection to the ordinary snake graph for an analogous arc where the orbifold point has been replaced by a puncture and the pending arc by a self-folded triangle. If we set $\lambda_{\infty} = 2$, so that $U_0(\lambda_{\infty}) = 1$, $U_1(\lambda_{\infty}) = 2$ and $U_2(\lambda_{\infty}) = 3$, several edge labels on the generalized snake graph become positive integer multiples of cluster variables. A perfect matching which uses one of these edges corresponds to multiple perfect matchings in the snake graph from the surface case. The highlighted perfect matchings in Fig. 8 show an example of this.

In the generalized snake graph, the perfect matching P uses an edge labeled $U_1(\lambda_\infty)x_\rho=2x_\rho$. Considering only the arcs drawn, $x(P)=2x_\beta x_\rho^2$. Recall that in the denominator of the cluster expansion formula, we have the crossing monomial x_ρ^2 . However, a factor of x_ρ also appears in each of the other terms in the numerator. Canceling this factor gives the reduced weight $2x_\beta x_\rho$. In the ordinary snake graph, we show two matchings, which each have weight $x_\beta x_r^2 x_\ell^2$. Similar to the orbifold case, here the crossing monomial is $x_r^2 x_\ell^2$. By observation, we see that every

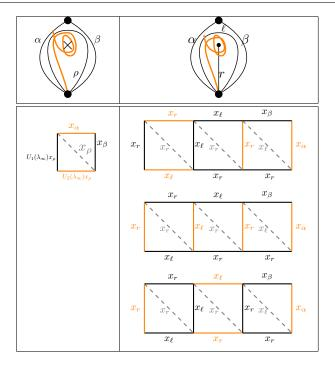


Figure 9. Another comparison of generalized and ordinary snake graphs, for an example of arcs crossing the pending arc or loop a single time.

perfect matching will use at least two edges labeled x_r and one edge labeled x_ℓ ; thus, we can cancel a factor of $x_r^2 x_\ell$ to obtain the reduced weight $x_\beta x_\ell$ for each perfect matching. Setting $\lambda_p = 1 + y_r$, so that $U_1(\lambda_p) = 1 + y_r$, also makes sense in this example, since the two highlighted matchings differ only by a twist at a tile with diagonal label r.

Fig. 9 shows another example, where this time the arc only crosses the pending arc or loop a single time. The generalized snake graph perfect matching which uses the edge labeled $U_2(\lambda_p)x_\rho = (1 + y_r + y_r^2)x_\rho$ corresponds to three perfect matchings of the analogous ordinary snake graph. The terms associated to these matchings, with y-variables, are $(1+y_r+y_r^2)x_r^2x_\ell x_\alpha$.

A natural direction for future work would be to study generalized snake graphs in the punctured setting. If punctures can be completely understood as orbifold points of infinite order, then a pending arc incident to a orbifold point of infinite order should be understood as the product of the loop and radius arcs in a once-punctured monogon. Taking this viewpoint, our generalized snake graphs are still able to handle the once-punctured monogon case. It would be non-trivial, however, to extend our generalized snake graphs to arbitrary tagged triangulated orbifolds, where there may be multiple arcs incident to a single given puncture.

Acknowledgements

We would like to thank Gregg Musiker for many helpful discussions and his patient generosity in reading and providing feedback on many iterations of this paper. We would also like to thank the anonymous referees for their helpful comments.

References

- Banaian E., Kelley E., Snake graphs and frieze patterns from orbifolds, Sém. Lothar. Combin. 82B (2019), 88, 12 pages, arXiv:2003.13872.
- Berenstein A., Fomin S., Zelevinsky A., Cluster algebras. III. Upper bounds and double Bruhat cells, *Duke Math. J.* 126 (2005), 1–52, arXiv:math.RT/0305434.

- [3] Caldero P., Reineke M., On the quiver Grassmannian in the acyclic case, *J. Pure Appl. Algebra* **212** (2008), 2369–2380, arXiv:math.RT/0611074.
- [4] Canakci I., Schiffler R., Snake graph calculus and cluster algebras from surfaces, J. Algebra 382 (2013), 240–281, arXiv:1209.4617.
- [5] Canakci I., Tumarkin P., Bases for cluster algebras from orbifolds with one marked point, Algebr. Comb. 2 (2019), 355–365, arXiv:1711.00446.
- [6] Chekhov L., Orbifold Riemann surfaces and geodesic algebras, J. Phys. A: Math. Theor. 42 (2009), 304007, 32 pages, arXiv:0911.0214.
- [7] Chekhov L., Mazzocco M., Isomonodromic deformations and twisted Yangians arising in Teichmüller theory, Adv. Math. 226 (2011), 4731–4775, arXiv:0909.5350.
- [8] Chekhov L., Shapiro M., Teichmüller spaces of Riemann surfaces with orbifold points of arbitrary order and cluster variables, *Int. Math. Res. Not.* **2014** (2014), 2746–2772, arXiv:1111.3963.
- [9] Efimov A.I., Quantum cluster variables via vanishing cycles, arXiv:1112.3601.
- [10] Felikson A., Shapiro M., Tumarkin P., Cluster algebras and triangulated orbifolds, Adv. Math. 231 (2012), 2953–3002, arXiv:1111.3449.
- [11] Felikson A., Shapiro M., Tumarkin P., Cluster algebras of finite mutation type via unfoldings, Int. Math. Res. Not. 2012 (2012), 1768–1804, arXiv:1006.4276.
- [12] Felikson A., Tumarkin P., Bases for cluster algebras from orbifolds, Adv. Math. 318 (2017), 191–232, arXiv:1511.08023.
- [13] Fock V.V., Goncharov A.B., Dual Teichmüller and lamination spaces, in Handbook of Teichmüller Theory, Vol. I, *IRMA Lect. Math. Theor. Phys.*, Vol. 11, Eur. Math. Soc., Zürich, 2007, 647–684, arXiv:math.DG/0510312.
- [14] Fock V.V., Goncharov A.B., Cluster ensembles, quantization and the dilogarithm, *Ann. Sci. Éc. Norm. Supér.* (4) 42 (2009), 865–930, arXiv:math.AG/0311245.
- [15] Fomin S., Shapiro M., Thurston D., Cluster algebras and triangulated surfaces. I. Cluster complexes, Acta Math. 201 (2008), 83–146, arXiv:math.RA/0608367.
- [16] Fomin S., Thurston D., Cluster algebras and triangulated surfaces Part II: Lambda lengths, Mem. Amer. Math. Soc. 255 (2018), v+97 pages, arXiv:1210.5569.
- [17] Fomin S., Zelevinsky A., Cluster algebras. I. Foundations, J. Amer. Math. Soc. 15 (2002), 497–529, arXiv:math.RT/0104151.
- [18] Fomin S., Zelevinsky A., The Laurent phenomenon, Adv. in Appl. Math. 28 (2002), 119–144, arXiv:math.CO/0104241.
- [19] Fomin S., Zelevinsky A., Cluster algebras. II. Finite type classification, *Invent. Math.* 154 (2003), 63–121, arXiv:math.RA/0208229.
- [20] Fomin S., Zelevinsky A., Cluster algebras. IV. Coefficients, Compos. Math. 143 (2007), 112–164, arXiv:math.RA/0208229.
- [21] Gleitz A.S., Musiker G., Private communication.
- [22] Gross M., Hacking P., Keel S., Kontsevich M., Canonical bases for cluster algebras, *J. Amer. Math. Soc.* **31** (2018), 497–608, arXiv:1411.1394.
- [23] Gunawan E., Musiker G., T-path formula and atomic bases for cluster algebras of type D, SIGMA 11 (2015), 060, 46 pages, arXiv:1409.3610.
- [24] Holm T., Jørgensen P., A p-angulated generalisation of Conway and Coxeter's theorem on frieze patterns, Int. Math. Res. Not. 2020 (2020), 71–90, arXiv:1709.09861.
- [25] Kimura Y., Qin F., Graded quiver varieties, quantum cluster algebras and dual canonical basis, *Adv. Math.* **262** (2014), 261–312, arXiv:1205.2066.
- [26] Labardini-Fragoso D., Velasco D., On a family of Caldero-Chapoton algebras that have the Laurent phenomenon, J. Algebra 520 (2019), 90–135, arXiv:1704.07921.
- [27] Lang W., The field $\mathbb{Q}(2\cos(\pi/n))$, its Galois group and length ratios in the regular n-gon, arXiv:1210.1018.
- [28] Lee K., Schiffler R., Positivity for cluster algebras, Ann. of Math. 182 (2015), 73–125, arXiv:1306.2415.
- [29] Musiker G., Schiffler R., Cluster expansion formulas and perfect matchings, J. Algebraic Combin. 32 (2010), 187–209, arXiv:0810.3638.

- [30] Musiker G., Schiffler R., Williams L., Positivity for cluster algebras from surfaces, Adv. Math. 227 (2011), 2241–2308, arXiv:0906.0748.
- [31] Musiker G., Schiffler R., Williams L., Bases for cluster algebras from surfaces, Compos. Math. 149 (2013), 217–263, arXiv:1110.4364.
- [32] Musiker G., Williams L., Matrix formulae and skein relations for cluster algebras from surfaces, Int. Math. Res. Not. 2013 (2013), 2891–2944, arXiv:1108.3382.
- [33] Nakajima H., Quiver varieties and cluster algebras, Kyoto J. Math. 51 (2011), 71–126, arXiv:0905.0002.
- [34] Nakanishi T., Structure of seeds in generalized cluster algebras, Pacific J. Math. 277 (2015), 201–217, arXiv:1409.5967.
- [35] Nakanishi T., Rupel D., Companion cluster algebras to a generalized cluster algebra, *Trav. Math.*, Vol. 24, Fac. Sci. Technol. Commun. Univ. Luxemb., Luxembourg, 2016, 129–149, arXiv:1504.06758.
- [36] Nakanishi T., Zelevinsky A., On tropical dualities in cluster algebras, in Algebraic Groups and Quantum Groups, Contemp. Math., Vol. 565, Amer. Math. Soc., Providence, RI, 2012, 217–226, arXiv:1101.3736.
- [37] Paquette C., Schiffler R., Group actions on cluster algebras and cluster categories, Adv. Math. 345 (2019), 161–221, arXiv:1703.06174.
- [38] Propp J., Lattice structure for orientations of graphs, arXiv:math.CO/0209005.
- [39] Qin F., Quantum cluster variables via Serre polynomials, J. Reine Angew. Math. 668 (2012), 149–190, arXiv:1004.4171.
- [40] Satake I., On a generalization of the notion of manifold, Proc. Nat. Acad. Sci. USA 42 (1956), 359–363.
- [41] Schiffler R., On cluster algebras arising from unpunctured surfaces. II, Adv. Math. 223 (2010), 1885–1923, arXiv:0809.2593.
- [42] Schiffler R., Thomas H., On cluster algebras arising from unpunctured surfaces, *Int. Math. Res. Not.* **2009** (2009), 3160–3189, arXiv:0712.4131.
- [43] Thurston W.P., On the geometry and dynamics of diffeomorphisms of surfaces, *Bull. Amer. Math. Soc.* (N.S.) 19 (1988), 417–431.
- [44] Thurston W.P., Three-dimensional geometry and topology, Vol. 1, Princeton Mathematical Series, Vol. 35, Princeton University Press, Princeton, NJ, 1997.